

MIL-DTL 39029

In the frame of Space Station Alpha program, SOURIAU has developed and qualified a series of Quick Disconnect high reliability circular connector for robotic operations. This hardware is used as ORU interface on the JEM (Japanese Experiment Module Exposed) Facility which is part of the Japanese contribution to the Space Station. These connectors feature:

- Low Insertion Force contacts
- Thermal gradient compatibility
- Integrated misalignement catching system
- High durability (6000 operations)
- High EMI shielding efficiency
- Deep space environment (Atox) compatibility

• ρ = 1,95 mm (plane movement according to Y and Z requirements)

• Arrangements from MIL-DTL-38999.



Performances

Mechanical and electrical

Mechanical	Electrical
Mass • < 180 g for ORU plug • < 95 g for receptacle	Contact resistance as per N
ORU plug misalignments	

ORU receptacle overstroke

• $\Delta \alpha = \pm 0.9^{\circ}$ (movement around the X axis) • $\Delta \beta = \pm 0.9^{\circ}$ (angle authorized between the panels)

• $\Delta X \ge 1.5 \text{ mm}$

Materials and finishes

Components		Material	Finish	
	Shells (receptacle & plug) Aluminium alloy 7075		Nickel plating	
Connector	Inserts - Insulator	Epichlorhydrile + Polyal + Glass fiber or Polyetherimide resin	-	
	- Grommet	Silicone		
	Contacts	see contacts L.I.F.	see contacts L.I.F.	
	Contact retaining clip	Copper alloy	-	
	Receptacle & plug bottom plate			
LSD (*)	and mechanical parts	Aluminium alloy 7075	Nickel plating	
	Springs	Stainless steel	-	
		I I		

(1) LSD: Lauching Security Device

Mating/Demating forces

	Mating force (N) (2)	Demating force (N)
25L-3	62	52
25L-7	84	63
25-19	125	102
25-20 (1)	161	158
25-35	142	116
25-61	110	84

⁽¹⁾ Configuration 3 # 16 optical contacts + 3 # 16 electrical contacts

⁽²⁾ At room condition before compliance mechanism acting.



Part Number / Characteristics

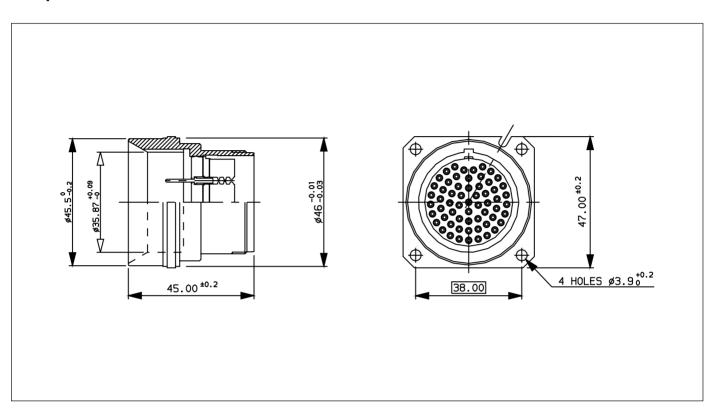
SOURIAU Part number	Туре	Mass in gram (with contacts)	Insert	Lay Oty	outs Type	Male insert (in front view)
8977-09A	Plug	178	25L-3	1	# 8 (pc)	(0 O)
8977-10A	Receptacle	92	202 0	2	# 4 (pc)	
8977-11A	Plug	187	25L-7	7	# 8 (pc)	
8977-12A	Receptacle	96	202 /	,	πο (ρο)	
8977-15A	Plug	177	25-19	19	# 12 (pc)	
8977-16A	Receptacle	87)			π 12 (ρο)	
8977-17A	Dlug	177		10	# 20 (pc)	
09//-1/A	Plug	177		13	# 16 (pc)	DO FO FO VO OG H
8977-18A	Receptacle	87	25-20	4	# 12 (cc)	So 20 94 P7 K PO NO IO XO OL
09/7-10A	песеріасіе	07			3	# 8 (cc)
8977-19A	Plug	174	25-35	128	# 22 (sc)	
8977-20A	Receptacle	81		120	# 22 (50)	
8977-13A	Plug	169	25-61	61	# 20 (sc)	\$ 0 0 0 0 0 0 0 0 0 0 0 0 0 0 0 0 0 0 0
8977-14A	Receptacle	77		01	# 20 (50)	
8977-31A	Receptacle	70	25-43	23	# 20 (pc)	2 · 0 · 0 · 0 · 3 2 · 0 · 0 · 0 · 3
8977-32A	Plug	135		20	# 16 (pc)	2 0 0 0 0 0 0 0 0 0 0 0 0 0 0 0 0 0 0 0
8977-25A	LSD-P	86		for	plug	
8977-24A	LSD-R	11		for re	ceptacle	

(pc) : power contact ; (cc) : coax contact ; (sc) : signal cotnact $% \left(1\right) =\left(1\right) \left(1\right)$

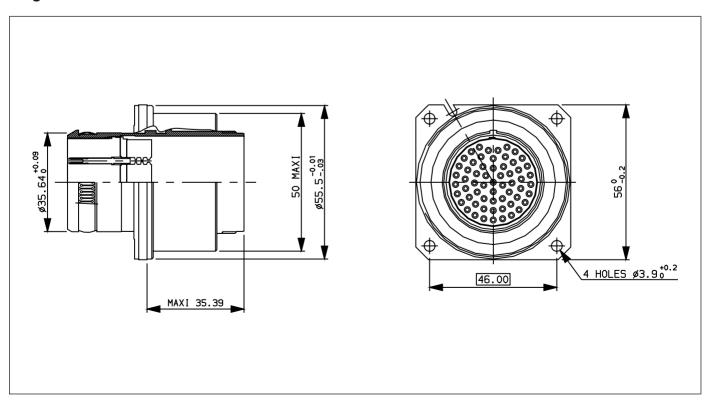


Dimensions for Quick Disconnect (QD) Connector

Receptacle



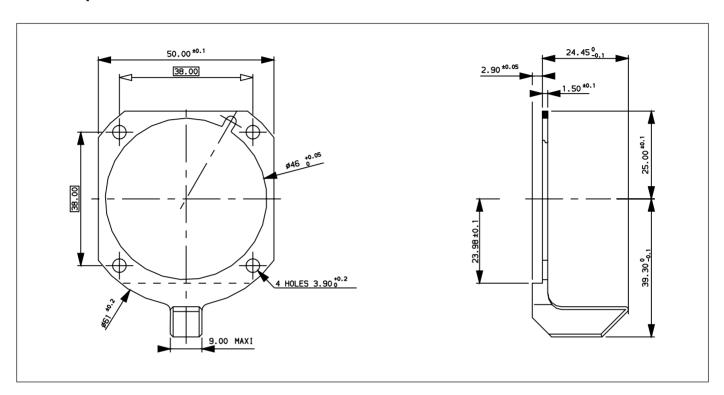
Plug



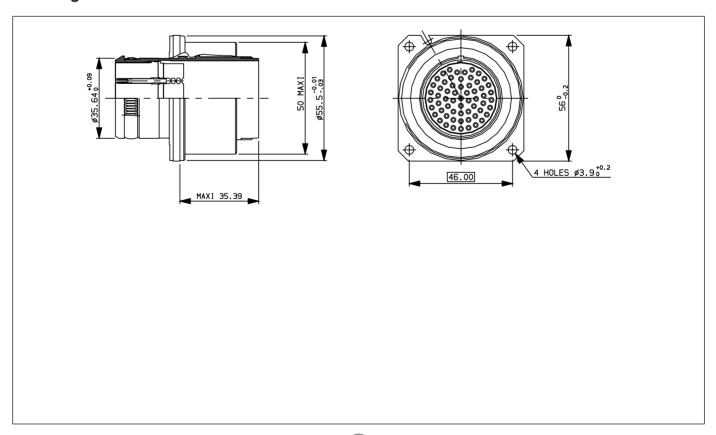


Dimensions for Launching Security Device (LSD)

LSD Receptacle



LSD Plug

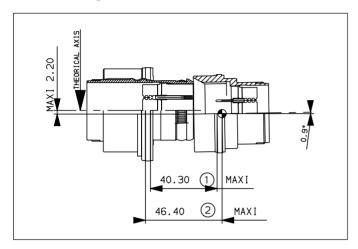




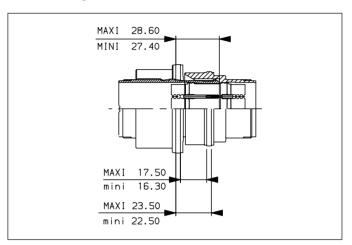
Presentation & Configuration for coupling

Receptacle & Plug

Before mating



After mating



During the mating operation, the receptacle comes up to plug. The front of plug enters in receptacle cone. When plug touches the cone, this induces a lateral movement of plug shell relatively to the flange fixed on panel. This movement stops when the plug shell axis is in conformance with the receptacle ones.

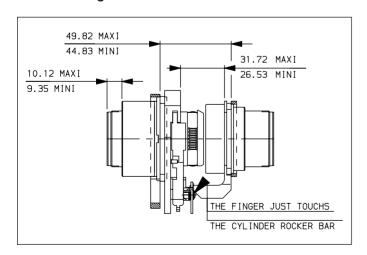
The axial movement induces engagement of the plug shell key in the plug receptacle keyway, its entry cone inducing the rotation of plug shell around the X axis.

At the end of the total connection, plug comes to touch the internal face of the receptacle. The relative axial movement continues, which induces the displacement of plug shell comparatively to the flange fixed on panel. This displacement of plug shell compresses the spring in external casing.

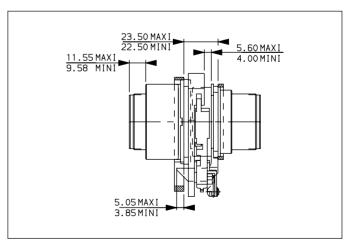
The minimum guaranteed overstroke is 1,5 mm.

Connector with Launching Security Device (LSD)

Before mating



After mating



The Launching Security Device is designed to catch the floating connector plug shell during the flight.

Its two principal parts are respectively fixed with plug and receptacle flanges.

LSD side is fixed on plug flange. The plug shell is blocked by two arms and the system is locked by the cylinder rocker bar.

The LSD arms prevent plug shell movements caused by vibrations and acceleration during the launch.

When the coupling of the two parts happens, the finger of receptacle part pushes the cylinder rocker bar which releases the arms and liberates plug shell.

At this point, the mating occurs as described above.

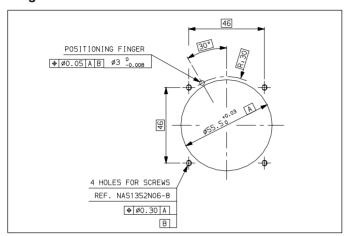
The LSD in unlocked position will necessitate an external and manual action to be locked again on plug shell.



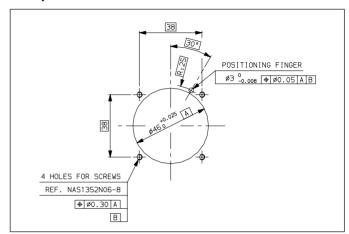
Panel cut-out

Without Launching Security Device (LSD)

Plug

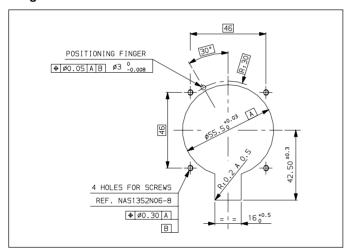


Receptacle

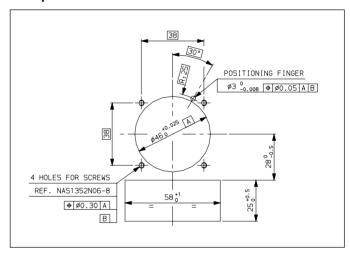


QD connector with Launching Security Device (LSD)

Plug



Receptacle



Crimping, Insertion & Removal tools for contacts

Size contacts	Contact	Crimping tools	Positioner	Insertion & Removal plastic tools
# 22	Pin Socket	M 22520/2-01	M 22520/2-09 M 22520/2-07	M 81696/14-01
# 20	Pin Socket			M 81696/14-10
# 16	Pin Socket	M 22520/1-01	M 22520/1-04	M 81696/14-03
# 12	Pin Socket			M 81696/14-04
# 8	Pin Socket	M 22520/23-01 + M 22520/23-02	M 22520/23-09	M 81696/14-12*
# 4	Pin Socket	M 22520/23-01 + M 22520/23-04	M 22520/23-11	M 81696/14-07*
# 8 coax	Pin Socket	M 22520/1-01 + M 22520/5-01 + M 22520/5-45 (jaws)	C31-SN 1891 K103	8660-197* (1)



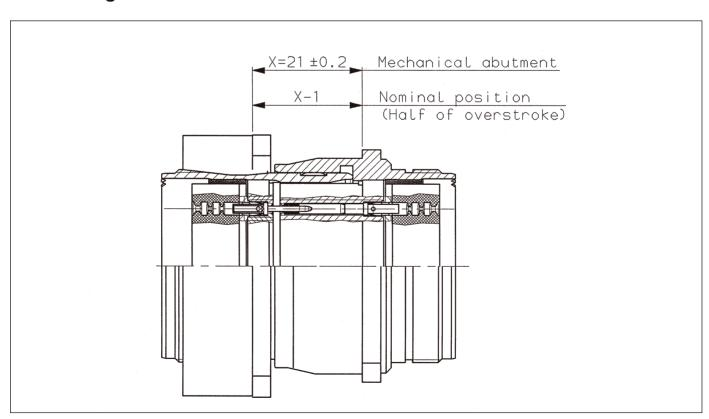
ERA Model

In the frame of Space Station Alpha program, SOURIAU has developed a series of high reliability circular connector for robotic operations. This hardware is used on ERA (European Robotic Arm) interface with ORU (Orbital Replacement Unit) and Russian Modules. These connectors feature:

- Low Insertion Force contacts
- Thermal gradient compatibility
- Integral misalignment catching system
- High durability (20.000 operations)
- High EMI shielding effectiveness
- Deep space environment (ATOX) compatibility
- Hybrid layout.



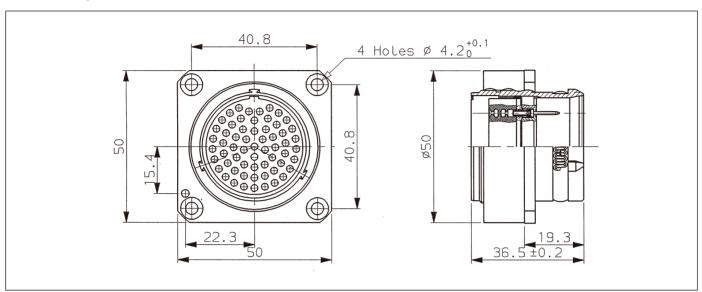
Connecting stroke



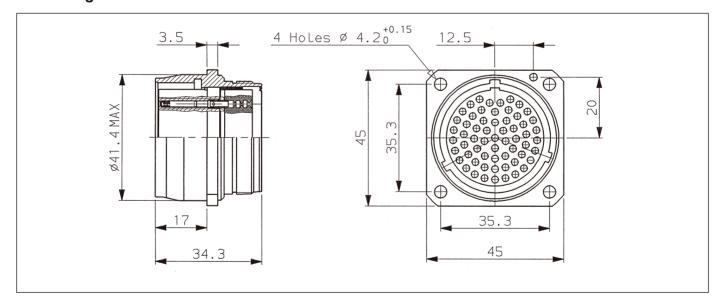


Dimensions (mm)

• ERA Receptacle



• ERA Plug



Layouts

