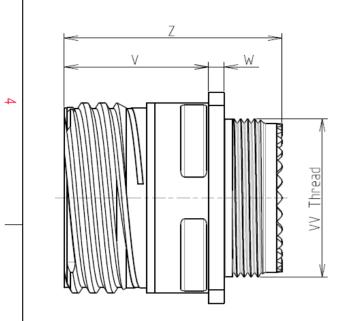
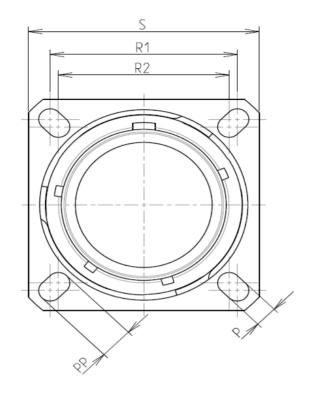
Ŧ	۵	н п	m	0







LAYOUT SHOWN AS

Keying Shown as example

CHARACTERISTICS

BASIC SERIES:

SHELL SIZE : 25

SHELL TYPE : Square Flange Receptacle

PLATING : Z = Black Zinc Nickel

Н

CONTACT TYPE : Standard Crimp Contact

ယ

 \sim

-Standard : Based on MIL-DTL-38999 Series III

-Shell Material	: Aluminium			
-Shell Plating	: Black Zinc Nickel			
-Insulator	: Thermoplastic			
-Contacts	: Copper Alloy			
-Seals & Grommet	: Silicon Elastomer			
-Contact Plating	: Gold over copper Alloy 0.8µm minimum			
-Durability	: 500 Mating cycles			
-Delivered with Souriau contacts and Accessories				
-Temperature Range	: -65°C to +175°C			
-Salt Spray	: 500 hours			

8D 0

G

25

Ζ

41

В

F

В

Dim	Nominal
Р	3.91±0.2
PP	6.15±0.2
R1	38.1
R2	34.93
S	46±0.3
V	20.07+0/-1.25
W	2.1/3.2
Z	31.5 Max
VV THREAD	M37x1-6g


ORIENTATION : B

CONTACT LAYOUT : 25-41

CONTACT TYPE : SOCKET(500 Matings)

Е

SOURIAU shall not be liable for due to a use of the Products the Specifications issued by either (professional recomment



	Φ		А				
					4		
AS EX4	AMPLE				3		
any non-conformity or damage which does not comply with of the Parties or by a third party adation, technical notice.)							
untry FR	Juriso	liction & Con Not Listed	trol List		2		
.5Z41BB							
MOD N°							
um	customer drawing n Receptacle 8D series						
ər	NPRDS / PROJECT						
	859 1						
J.COM This document is the property of SOURIAU it must not be reproduced or communicated without permission							
	DRG N°			SHEET			
024	1BB-C B		A	1/2	J		

-	Ŧ	G	г	m		0	
		Contact Layout 41				Par SQUARE FLANGE RECEPTACLE (TYPE 0) REAR MOUNTING	nel Cutou
4		22#22D, 3#20 11#16, 2#12 3#8 Triax			A		
	Ctc X A 0 B 7.09 C 10.77 D 12.94 E 13.27 F 8.17 G 4.67 H 0 J -4.67 K -8.17	25-41 Y Ctc X Y 10.79 Y -5.37 7.92 11.34 Z 3.32 5.72 7.92 a 7.96 -0.42 3.39 b 0 -6.6 -1.62 c -7.96 -0.42 -6.44 d -3.32 5.72 -12.53 e 0 4.48 -13.37 f 3.02 3.07 -12.53 g 5.32 0.005 -6.44 h 3.7 -2.43			¥ ~	ØA.	<u>T</u>
ω	N -6.17 L -13.27 M -12.94 N -10.77 P -7.09 R 5.37 S 7.32 T 10.39 U 1.77 V -1.77 W -10.39 X -7.32	$\begin{array}{c ccccccccccccccccccccccccccccccccccc$				Dim ØA ØAA R1 ØT	
	F					SOURIAU shall not be liab	ale for any
						due to a use of the Pro the Specifications issued by (professional recor	oducts whi / either of
N						PN: 80	Country FR
					A 10-10-20	16 First Release	
					ISS DATE Designed By:	Latest modification - by Date:	
					TITLE		ninium
<u> </u>					SCALE NA	-{	al linear rances: ±
					SOURIA	U WWW.SOUR	RIAU.C
					FORMAT A3		RIAU 025Z4
L	Н	G	F	E	D	C	

