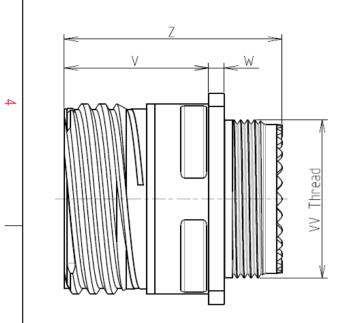
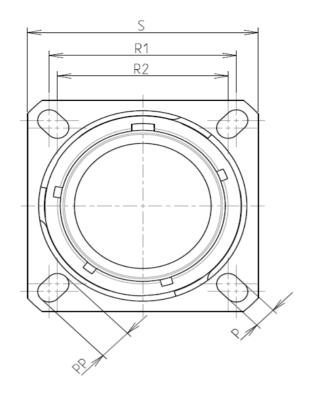
	т	D D	г	—		
					_	







LAYOUT SHOWN AS

Keying Shown as example

CHARACTERISTICS

ယ

 \sim

-Mass

BASIC SERIES:

SHELL SIZE : 25

SHELL TYPE : Square Flange Receptacle

PLATING : Z = Black Zinc Nickel

Н

CONTACT TYPE : Standard Crimp Contact

-Standard : Based on MIL-DTL-38999 Series III

-Shell Material	: Aluminium				
-Shell Plating	: Black Zinc Nickel				
-Insulator	: Thermoplastic				
-Contacts	: Copper Alloy				
-Seals & Grommet	: Silicon Elastomer				
-Contact Plating	: Gold over copper Alloy 0.8µm minimum				
-Durability	: 500 Mating cycles				
-Delivered with Souriau contacts and Accessories					
-Temperature Range	65°C to +175°C				
-Salt Spray	: 500 hours				

: 52.26 g ± 10%

8D 0

G

25

Ζ

04

Ρ

F

С

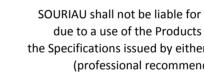
Dim	Nominal		
Р	3.91±0.2		
PP	6.15±0.2		
R1	38.1		
R2	34.93		
S	46±0.3		
V	20.07+0/-1.25		
W	2.1/3.2		
Z	31.5 Max		
VV THREAD	M37x1-6g		

ORIENTATION : C

CONTACT TYPE : PIN(500 Matings)

Е

CONTACT LAYOUT : 25-04





	Ξ		А			
					4	
AS EXA	AMPLE				3	
s whic er of t	non-conformit ch does not co he Parties or t on, technical n	mply with by a third par	ty			
FR	04PC	Not Listed			2	
		CUSTOME	R DRAWING	MOD N°	· ·	
um	um Receptacle 8D series					
ar :	NPRDS / PROJECT 859				1	
J.COM This document is the property of SOURIAU it must not be reproduced or communicated without permission						
	DRG N° 4PC-C			SHEET 1/2		
	В		А			

ſ		G	г п	m	D	O
		Contact Layout				Panel Cutout
4		$\begin{array}{c} & & & \\$			7	SQUARE FLANGE RECEPTACLE (TYPE 0) REAR MOUNTING
	B +.203 (5.16) - C +.324 (8.23) - D +.424 (10.77) - E +.493 (12.52) - F +.531 (13.49) - G +.531 (12.52) - J +.424 (10.77) - K +.324 (8.23) -	Contacts (insert arrangement 25-4) n Location position ID Location Y-axis (mm) Contact position ID X-axis (mm) Y-axis (mm) Y-axis (mm) 531 (13.49) f +.412 (10.46) +.000 (0.00) +.495 (10.80) h +.311 (7.90) 521 (6.38) +.425 (10.80) h +.311 (7.90) 521 (6.38) 526 (6.28) k +.212 (5.38) 3344 (8.74) 056 (1.75) p 212 (5.38) 3344 (8.74) 056 (1.75) p 212 (5.38) 344 (8.74) 056 (2.11) m 086 (2.18) 397 (10.08) 056 (1.75) p 212 (5.38) 344 (8.74) 056 (2.10) n 317 (9.58) 132 (3.35) 326 (6.28) r 377 (9.58) 132 (3.35) 425 (10.80) s 412 (10.46) +.000 (0.00) 485 (12.57) t 377 (9.58) +.132 (3.35)			¥	
ω	M +.069 (1.75) N 069 (1.75) P 203 (5.16) R 324 (8.23) S 424 (10.77) T 493 (12.52) U 531 (13.49) V 531 (13.49) W 493 (12.52)	-531 (13.49) u -311 (7.90) +251 (6.38) -531 (13.49) v -212 (5.38) +344 (8.74) -495 (12.57) w -086 (2.18) +397 (10.08) -425 (10.80) x +009 (1.75) +263 (6.68) -326 (6.28) y +172 (4.37) +149 (3.78) -205 (5.21) z +258 (6.55) +000 (0.00) -069 (1.75) AA +172 (4.37) -149 (3.78) +069 (1.75) BB +069 (1.75) -263 (6.68) -205 (5.21) CC -009 (1.75) -263 (6.68) -205 (5.21) CC -069 (1.75) -263 (6.68) -205 (5.21) CC -069 (1.75) -263 (6.68) -206 (5.21) CC -069 (1.75) -263 (6.68) Contacts (inset arrangement 25-4) - -				Dim ØA ØAA R1 ØT
	position ID X-axis (mm) X -424 (10.77) Y -324 (8.23) Z -203 (5.16) a -069 (1.75) b +086 (2.18) c +212 (5.38) d +311 (7.90)	Y-axis (mm) Contact position ID X-axis (mm) Y-axis (mm) +326 (8.28) DD 172 (4.37) 149 (3.78) +425 (10.80) EE 256 (6.55) +.000 (0.00) +445 (10.80) EE 256 (6.55) +.000 (0.00) +435 (11.27) FF 172 (4.37) +.149 (3.78) +397 (10.08) HH +.000 (0.00) +.132 (3.36) +344 (8.74) JJ +.086 (2.18) +.000 (0.00) +251 (6.38) KK +.000 (0.00) 132 (3.35) +132 (3.35) LL 086 (2.18) +.000 (0.00)				SOURIAU shall not be liable for any
	size no. cont 25 -4 8	V Z AA DD	-			due to a use of the Products whi the Specifications issued by either of (professional recommendation)
N						Country FR PN: 8D025Z
						016 First Release
					ISS DATE Designed By:	Latest modification - by Date:
					TITLE	Aluminium
-					SCALE NA	General linear Tolerances: ±
					SOURIA	U WWW.SOURIAU.Co
					FORMAT A3	SOURIAU 8D025Z0
l	Н	G	F	E	D	С

