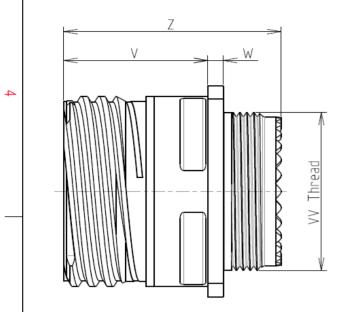
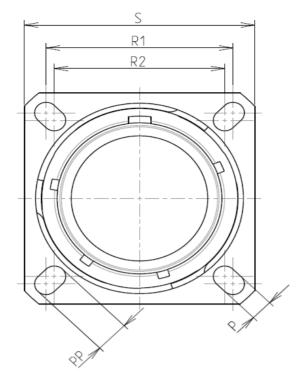
	Ŧ	D	нт —	m	D	0	
ſ							







LAYOUT SHOWN AS

Keying Shown as example

CHARACTERISTICS

-Salt Spray

BASIC SERIES:

SHELL SIZE : 25

SHELL TYPE : Square Flange Receptacle

PLATING : X = Without Plating

Н

CONTACT TYPE : Standard Crimp Contact

-Mass

ယ

 \sim

-Standard : Based on MIL-DTL-38999 Series III

-Shell Material	: Composite			
-Shell Plating	: Without Plating			
-Insulator	: Thermoplastic			
-Contacts	: Copper Alloy			
-Seals & Grommet	: Silicon Elastomer			
-Contact Plating	: Gold over copper Alloy $0.8 \mu m$ minimum			
-Durability	: 500 Mating cycles			
-Delivered with Souriau	contacts and Accessories			
-Temperature Range	: -65°C to +175°C			

: 2000 hours

: 75 g ± 10%

8D 0

G

25

Х

35

В

F

Ν

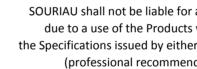
Connector dimension			
Dim	Nominal		
Р	3.91±0.2		
РР	6.15±0.2		
R1	38.1		
R2	34.93		
S	46±0.3		
V	20.07+0/-1.25		
W	2.1/3.2		
Z	31.5 Max		
VV THREAD	M37x1-6g		


ORIENTATION : N

CONTACT LAYOUT : 25-35

CONTACT TYPE : SOCKET(500 Matings)

Е





	Ξ			A			
							4
AS EXA	AMPLE						3
s which er of t indation untry FR	non-conformit th does not co he Parties or to n, technical no Jurisd	mply wit by a thirc otice.)	th d party Control Li	st			2
		CUSTO	OMER DR/	AWING	N	10D N°	
site Receptacle 8D series							
ar :	NPRDS / PROJECT 859						
J.CC	.COM This document is the property of SOURIAU it must not be reproduced or communicated without permission					1	
U I	DRG N°					SHEET	
X3.	5BN-C					1/2]
	В			А			

