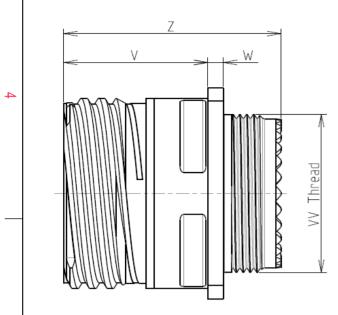
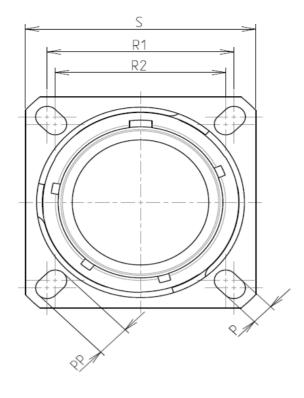
	т	۵	п	<u></u>	D	0	1
]							<u> </u>







LAYOUT SHOWN AS

Keying Shown as example

## CHARACTERISTICS

-Salt Spray

BASIC SERIES:

SHELL SIZE : 25

SHELL TYPE : Square Flange Receptacle

PLATING : X = Without Plating

Н

CONTACT TYPE : Standard Crimp Contact

-Mass

ယ

 $\sim$ 

-Standard : Based on MIL-DTL-38999 Series III

-Shell Material	: Composite
-Shell Plating	: Without Plating
-Insulator	: Thermoplastic
-Contacts	: Copper Alloy
-Seals & Grommet	: Silicon Elastomer
-Contact Plating	: Gold over copper Alloy $0.8 \mu m$ minimum
-Durability	: 500 Mating cycles
-Delivered with Souriau	contacts and Accessories
-Temperature Range	: -65℃ to +175℃

: 2000 hours

: 73.4 g ± 10%

8D 0

G

25

Х

29

В

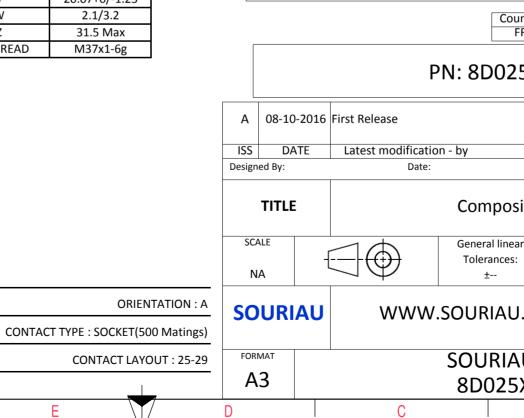
F

А

Connector dimension				
Dim	Nominal			
Р	3.91±0.2			
PP	6.15±0.2			
R1	38.1 34.93			
R2				
S	46±0.3			
V	20.07+0/-1.25			
W	2.1/3.2			
Z	31.5 Max			
VV THREAD	M37x1-6g			

Е

SOURIAU shall not be liable for due to a use of the Products the Specifications issued by either (professional recommend



						1
	Ξ			A		
						4
AS EXA	AMPLE					3
s which er of t indation untry FR	non-conformit th does not co he Parties or b on, technical n Jurisd	mply wit by a thirc otice.)	th d party Control Li	st		2
					MOD N°	_
site	CUSTOMER DRAWING Receptacle 8D series					
ar	NPRDS / PROJECT					
J.CC	.COM This document is the property of SOURIAU it must not be reproduced or communicated without permission					_ 1
U I	DRG N°				SHEET	-
X2	9BA-C				1/2	
	В			А		

