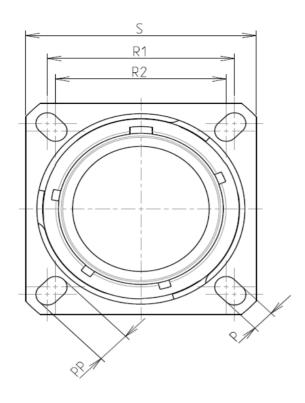
Ŧ	G	нт – – – – – – – – – – – – – – – – – – –	m	0







LAYOUT SHOWN AS

Keying Shown as example

CHARACTERISTICS

-Mass

BASIC SERIES:

SHELL SIZE : 25

PLATING : S = Nickel

Н

SHELL TYPE : Square Flange Receptacle

CONTACT TYPE : Standard Crimp Contact

ယ

-Standard : Based on MIL-DTL-38999 Series III

	-Shell Material	: Stainless Steel			
	-Shell Plating	: Nickel			
	-Insulator	: Thermoplastic			
	-Contacts	: Copper Alloy			
	-Seals & Grommet	: Silicon Elastomer			
\sim	-Contact Plating	: Gold over copper Alloy 0.8µm minimum			
	-Durability	: 500 Mating cycles			
	-Delivered without Souriau contacts				
	-Temperature Range	65°C to +200°C			
	-Salt Spray	: 500 hours			

: 90.71 g ± 10%

8D 0

G

25

S

07

Ρ

F

A L

Connector dimension			
Dim	Nominal		
Р	3.91±0.2		
PP	6.15±0.2		
R1	38.1		
R2	34.93		
S	46±0.3		
V	20.07+0/-1.25		
W	2.1/3.2		
Z	31.5 Max		
VV THREAD	M37x1-6g		

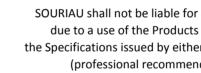
Delivered W/O Contacts


CONTACT LAYOUT : 25-07

CONTACT TYPE : PIN(500 Matings)

Е

ORIENTATION : A





	Φ		A		
	Re				4
AS EXA	MPLE				3
s whick er of th ndation untry FR	non-conformit h does not co he Parties or b n, technical no Jurisd	mply with by a third par	ty		2
		CUSTOME	R DRAWING	MOD N°	
Stee	l Recepta	cle 8D se	eries		
ar			[/] PROJECT 59		4
This document is the property of SOURIAU it must not be reproduced or communicated without permission				1	
	DRG N° 'PAL-C			SHEET	
507	B		A	,	J

		۵	וד	m	D	0	
		Contact Layout				Pa	anel Cutou
4					1	SQUARE FLANGE RECEPTACLE (TYPE 0) REAR MOUNTING	
	Contact position ID Locatio 1 -494 (12.55) 2 -533 (13.54) 3 -550 (13.97) 4 -544 (13.82)	Contacts Location Y-axis (mm) Contact position ID Location Y-axis (mm) Contact position ID X-axis (mm) Y-axis (mm) +242 (6.15) 51 +.000 (0.00) 216 (26.39) +.030 (0.201) 52 .000 (0.00) 210 (7.87) 083 (2.11) 54 +.000 (0.00) 351 (14.00) 191 (4.85) 55 +.056 (1.42) +.554 (1.42)				ØA g	<u>87</u>
ى	$\begin{array}{cccc} 6 &467 \ (11.86) \\ \hline 7 &435 \ (11.05) \\ \hline 8 &399 \ (10.13) \\ \hline 9 &441 \ (11.20) \\ \hline 10 &465 \ (11.81) \\ \hline 11 &470 \ (11.94) \\ \hline 12 &456 \ (11.58) \\ \hline 13 &423 \ (10.74) \\ \end{array}$	-1.9 (1.8.3) -3.30 (1.8.2) -3.30 (1.8.2)				Dim ØA ØAA R1 ØT	
	16 359 (9.12) 17 341 (8.66) 18 308 (7.82) 19 303 (7.70) 20 307 (7.80) 21 314 (7.98) 22 267 (6.78) 23 269 (6.83) 24 247 (6.27)					SOURIAU shall not be lia due to a use of the Pr	oducts wh
22	$\begin{array}{cccc} 26 & -237 \ (6.02) \\ 27 & -228 \ (5.79) \\ 28 & -217 \ (5.51) \\ 29 & -165 \ (4.19) \\ 30 & -186 \ (4.72) \\ 311 & -164 \ (4.77) \\ 32 & -181 \ (4.60) \\ 33 & -172 \ (4.37) \\ 34 & -159 \ (4.04) \\ 35 & -141 \ (3.58) \\ 36 & -111 \ (2.82) \\ 37 & -056 \ (1.42) \\ 38 & -005 \ (2.41) \\ 39 & -068 \ (1.73) \end{array}$	$\begin{array}{cccccccccccccccccccccccccccccccccccc$				the Specifications issued b (professional reco PN: 8E	Countr FR
	41 095 (2.41) 42 089 (2.26) Contact position ID Locati (mm) 43 094 (2.39) 44 069 (1.75) 45 044 (1.22) 46 +.000 (0.00) 47 +.000 (0.00)	+.183 (4.65) 91 +.423 (10.74)207 (5.26) 178 (4.52) 92 +.372 (9.45)288 (7.32) Contacts (insert arrangement 25-7)			A 17-10-20 ISS DATE Designed By: TITLE	Date:	less Ste
-	49 +.000 (0.00) 50 +.000 (0.00) Shell Arrange- ment no. Number of contacts 25 -7 2	+104 (2.64) 99 +.467 (11.86) -292 (7.42) +.000 (0.00) Size Service Contact Standard contact Intacts rating location Pin Socket 8 rotep) Twinax 25, 75 M39029/90-529 M39029/91-536 22D M All others M39029/56-360 M39029/56-348	_		SCALE NA SOURIA	Tole	ral linear trances: ± RIAU.C
					FORMAT A3		JRIAU 025S0
l	Н	G	F	E	D	С	

