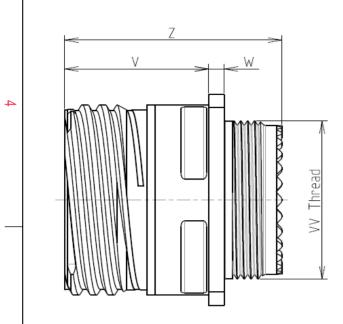
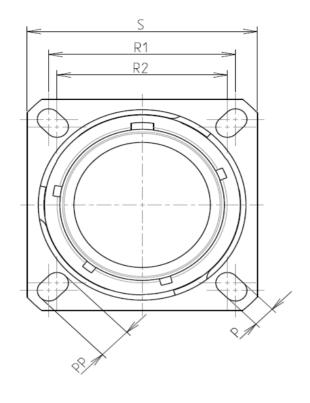

エ	G	п	m	0







LAYOUT SHOWN AS

Keying Shown as example

CHARACTERISTICS

ယ

 \sim

-Mass

BASIC SERIES:

SHELL SIZE : 21

SHELL TYPE : Square Flange Receptacle

PLATING : Z = Black Zinc Nickel

Н

CONTACT TYPE : Standard Crimp Contact

-Standard : Based on MIL-DTL-38999 Series III

-Shell Material	: Aluminium		
-Shell Plating	: Black Zinc Nickel		
-Insulator	: Thermoplastic		
-Contacts	: Copper Alloy		
-Seals & Grommet	: Silicon Elastomer		
-Contact Plating	: Gold over copper Alloy $0.8 \mu m$ minimum		
-Durability	: 500 Mating cycles		
-Delivered with Souriau contacts and Accessories			
-Temperature Range	-65°C to +175°C		
-Salt Spray	: 500 hours		

: 36.61 g ± 10%

8D 0

G

21

Ζ

41

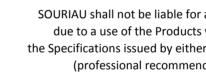
Ρ

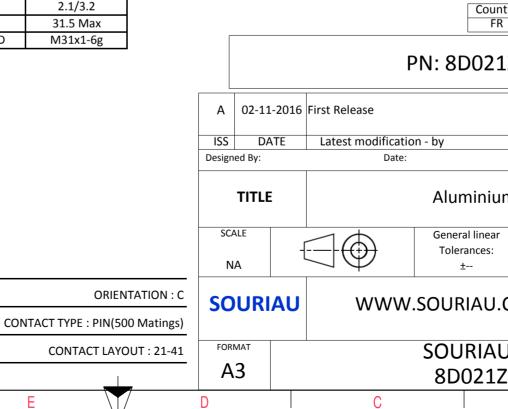
F

С

Connector dimension				
Dim	Nominal			
Р	3.25±0.2			
PP	4.93±0.2			
R1	31.75			
R2	29.36			
S	39.7±0.3			
V	20.07+0/-1.25			
W	2.1/3.2			
Z	31.5 Max			
VV THREAD	M31x1-6g			

Е





	Φ			А		
						4
AS EX4	AMPLE					3
s whic er of t	non-conformit ch does not co he Parties or t on, technical n Jurisd	mply wi by a thir otice.)	th d party Control Lis	t		2
1Z41PC						
		CUST		WING	MOD N°	
customer drawing um Receptacle 8D series						
ar	NPRDS / PROJECT 859					
	.COM This document is the property of SOURIAU it must not be reproduced or communicated without permission					
	DRG N° 1PC-C				SHEET 1/2	
	В			Α		L

