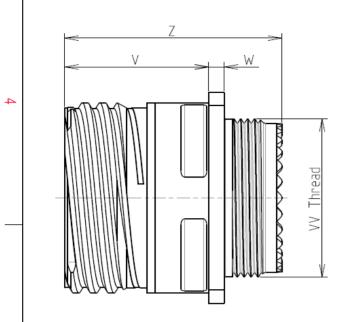
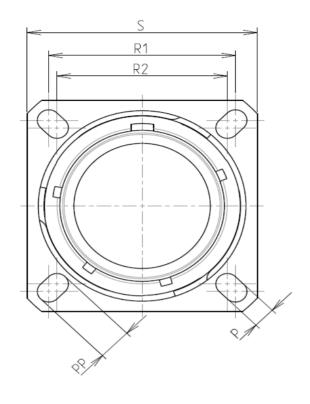

Ŧ	۵	п –	m	D	O







LAYOUT SHOWN AS

Keying Shown as example

CHARACTERISTICS

ယ

 \sim

-Mass

BASIC SERIES:

SHELL SIZE : 21

SHELL TYPE : Square Flange Receptacle

PLATING : Z = Black Zinc Nickel

Н

CONTACT TYPE : Standard Crimp Contact

-Standard : Based on MIL-DTL-38999 Series III

ł	-Shell Material	: Aluminium
	-Shell Plating	: Black Zinc Nickel
	-Insulator	: Thermoplastic
	-Contacts	: Copper Alloy
	-Seals & Grommet	: Silicon Elastomer
	-Contact Plating	: Gold over copper Alloy $0.8 \mu m$ minimum
	-Durability	: 500 Mating cycles
	-Delivered without Sou	iriau contacts
	-Temperature Range	-65℃ to +175℃
	-Salt Spray	: 500 hours

: 30.87 g ± 10%

8D 0

G

21

Ζ

41

Ρ

F

B L

Connector dimension				
Dim	Nominal			
Р	3.25±0.2			
PP	4.93±0.2			
R1	31.75			
R2	29.36			
S	39.7±0.3			
V	20.07+0/-1.25			
W	2.1/3.2			
Z	31.5 Max			
VV THREAD	M31x1-6g			

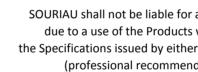
Delivered W/O Contacts


CONTACT LAYOUT : 21-41

CONTACT TYPE : PIN(500 Matings)

Е

ORIENTATION : B





σ	>	>				
			4			
S EXAMPLE			3			
any non-conformines which does not co er of the Parties or I adation, technical n Intry Jurisco R 1Z41PBL	omply with by a third party		2			
	CUSTOMER DRAWING					
um Receptac	n Receptacle 8D series					
ar	NPRDS / PROJECT 859		1			
.COM This document is the property of SOURIAU it must not be reproduced or communicated without permission						
U DRG N°		SHEET				
Z41PBL-C	/	1/2	J			
5	1 F					

