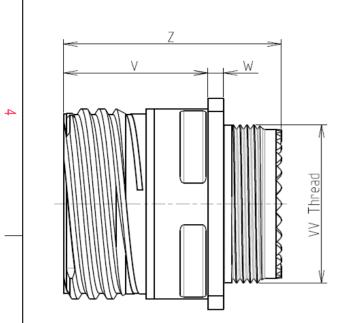
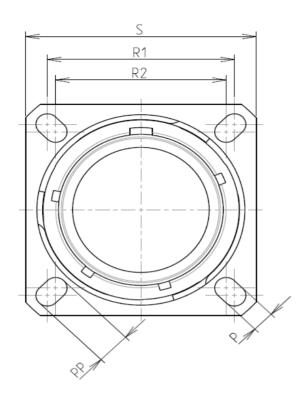
| Ŧ | G | т | m | <b>O</b> |
|---|---|---|---|----------|







LAYOUT SHOWN AS

Keying Shown as example

Connector dimension

Nominal

CONTACT TYPE : SOCKET(500 Matings)

Е

CONTACT LAYOUT : 21-41

D

Dim

## CHARACTERISTICS

SHELL SIZE : 21

PLATING : S = Nickel

Н

ω


-Standard : Based on MIL-DTL-38999 Series III

| _         | Standard - Based on h                 |  |    |   |    |   |               |          | 1 1           |           |
|-----------|---------------------------------------|--|----|---|----|---|---------------|----------|---------------|-----------|
| $\square$ |                                       | Shell Material : Stainless Steel       |    |   |    |   | Р             | 3.25±0.2 |               |           |
|           |                                       |  |    |   |    |   |               | PP       | 4.93±0.2      |           |
|           | -Shell Plating                        | : Nickel                               |    |   |    |   |               | R1       | 31.75         |           |
|           | -Insulator                            | : Thermoplastic                        |    |   |    |   |               | R2       | 29.36         |           |
|           | -Contacts                             | : Copper Alloy                         |    |   |    |   |               | S        | 39.7±0.3      |           |
|           |                                       | : Silicon Elastomer                    |    |   |    |   |               | V        | 20.07+0/-1.25 |           |
|           | -Seals & Grommet                      |  |    |   |    |   |               | W        | 2.1/3.2       |           |
| N         | -Contact Plating                      | : Gold over copper Alloy 0.8µm minimum |    |   |    |   |               | Z        | 31.5 Max      |           |
|           | -Durability                           | : 500 Mating cycles                    |    |   |    |   | VV THREAD     | M31x1-6g |               |           |
|           | -Delivered without Sou                |  |    |   |    |   |               |          |               |           |
|           | -Delivered without 300                |  |    |   |    |   |               |          |               |           |
|           | -Temperature Range                    | : -65°C to +200°C                      |    |   |    |   |               |          |               |           |
|           | -Salt Spray                           | : 500 hours                            |    |   |    |   |               |          |               |           |
| _         | -Mass : 80.08 g ± 10%                 |  |    |   |    |   |               |          |               |           |
|           |                                       |  |    |   |    |   |               |          |               |           |
|           |                                       |  |    |   |    |   |               |          |               |           |
|           |                                       |  |    |   |    |   |               |          |               |           |
|           |                                       |  |    |   |    |   |               |          |               |           |
|           | BASIC SERIES:                         | 8D 0 -                                 | 21 | S | 41 | S | D             | L        |               |           |
|           |                                       |  |    |   |    |   |               |          | Contractor    |           |
|           | SHELL TYPE : Square Flange Receptacle |  |    |   |    |   | Delivered W/O | Contacts |               |           |
|           | CONTACT TYPE : Sta                    | ndard Crimp Contact                    |    |   |    |   |               |          | ORIENT        | ATION : D |
| I         |                                       |  |    |   |    |   |               |          |               |           |

F

G

SOURIAU shall not be liable for due to a use of the Products the Specifications issued by either (professional recomment



|  | Φ  |                               | A |              |   |  |  |  |
|--|--|-------------------------------|---|--------------|---|--|--|--|
|  | Re   |                               |   |              | 4 |  |  |  |
| S EXA  | AMPLE  |                               |   |              | 3 |  |  |  |
| s which<br>er of t<br>indation<br>untry<br>R | non-conformit<br>ch does not co<br>che Parties or k<br>on, technical no<br>Jurisd                                      | mply with<br>by a third part  |   |              | 2 |  |  |  |
|  |  |                               |   | _            | - |  |  |  |
|  |  | CUSTOMER                      |   | MOD N°       |   |  |  |  |
| Stee   | Steel Receptacle 8D series   |                               |   |              |   |  |  |  |
| ar   |  | NPRDS / PROJECT<br><b>859</b> |   |              |   |  |  |  |
| J.CC   | .COM<br>This document is the property of<br>SOURIAU<br>it must not be reproduced or<br>communicated without permission |                               |   |              |   |  |  |  |
|  | DRG N°<br>LSDL-C   |                               |   | SHEET<br>1/2 |   |  |  |  |
|  | B  |                               | A |              | J |  |  |  |
|  |  |                               |   |              |   |  |  |  |

|          | Т  | ۵  | IL | т | D                        | 0   |  |
|----------|--|--|----|---|--------------------------|---|--|
|          |  | Contact Layout   |    |   |                          | Ρ   | anel Cutout  |
| 4        | <  | 31" 23<br>31" 23<br>37" 41<br>13 HOLES<br>14"<br>20 HOLES<br>14"<br>20 HOLES<br>20 |    |   | Σ                        | SQUARE FLANGE RECEPTACLE (TYPE 0)<br>REAR MOUNTING  | 2  |
|          |  | Image: state   |    |   | <u>V</u>                 | ØA  | <u>ØT_</u>   |
| ω        | Sheil Arrangement Numb<br>size no. cont<br>21 -41 4: | acts contacts rating location  |    |   |                          | Dim<br>ØA<br>ØAA<br>R1<br>ØT  |  |
|          | _  |  |    |   | [                        |   |  |
|          | 9  |  |    |   |                          | SOURIAU shall not be lia<br>due to a use of the Pr<br>the Specifications issued b<br>(professional reco | roducts which which which we have a second sec |
| N        |  |  |    |   |                          |   | Country<br>FR  |
|          |  |  |    |   |                          | PN: 8[  | D02154   |
|          |  |  |    |   | A 03-11-2                | 016 First Release   |  |
|          |  |  |    |   | ISS DATE<br>Designed By: | E Latest modification - by<br>Date:   |  |
|          |  |  |    |   | TITLE                    | Stain   | less Ste   |
| <b>→</b> |  |  |    |   | SCALE                    | -{  | eral linear<br>erances:<br>±   |
|          |  |  |    |   | SOURIA                   | U WWW.SOUI  | RIAU.CO  |
|          |  |  |    |   | FORMAT<br>A3             |   | JRIAU<br>021S4:  |
|          | Н  | G  | F  | E | D                        | C   |  |

