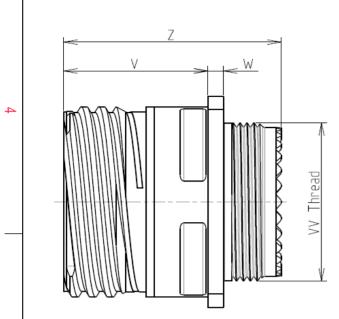
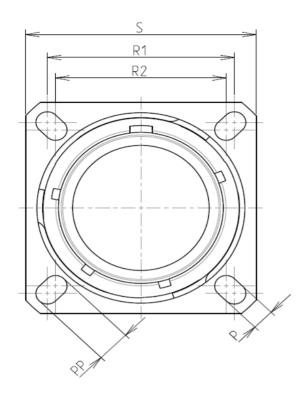
| Ŧ | G | нт – – – – – – – – – – – – – – – – – – – | m | D | 0 |
|---|---|--|---|---|---|







LAYOUT SHOWN AS

Keying Shown as example

CHARACTERISTICS

-Mass

BASIC SERIES:

SHELL SIZE : 21

SHELL TYPE : Square Flange Receptacle

PLATING : K = Passivated

Н

CONTACT TYPE : Standard Crimp Contact

ယ

-Standard : Based on MIL-DTL-38999 Series III

| | -Shell Material | : Stainless Steel | | | |
|---|-------------------------------------|--|--|--|--|
| | -Shell Plating | : Passivated | | | |
| | -Insulator | : Thermoplastic | | | |
| | -Contacts | : Copper Alloy | | | |
| | -Seals & Grommet | : Silicon Elastomer | | | |
| 2 | -Contact Plating | : Gold over copper Alloy 0.8µm minimum | | | |
| | -Durability | : 500 Mating cycles | | | |
| | -Delivered without Souriau contacts | | | | |
| | -Temperature Range | : -65°C to +200°C | | | |
| | -Salt Spray | : 500 hours | | | |

: 73.37 g ± 10%

8D 0

G

21

К

41

Ρ

F

DL

| Connector dimension | | | |
|---------------------|---------------|--|--|
| Dim | Nominal | | |
| Р | 3.25±0.2 | | |
| PP | 4.93±0.2 | | |
| R1 | 31.75 | | |
| R2 | 29.36 | | |
| S | 39.7±0.3 | | |
| V | 20.07+0/-1.25 | | |
| W | 2.1/3.2 | | |
| Z | 31.5 Max | | |
| VV THREAD | M31x1-6g | | |

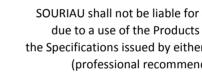
Delivered W/O Contacts


CONTACT LAYOUT : 21-41

CONTACT TYPE : PIN(500 Matings)

Е

ORIENTATION : D





| Φ | | A | | |
|--|-----------------------------|-----------------------------------|-----------------|---|
| | | | | 4 |
| AS EXAMPLE | | | | 3 |
| any non-conformits which does not co er of the Parties or I ndation, technical n untry Jurisc FR 1K41PDL | mply with by a third par | | | 2 |
| | | | | |
| | CUSTOME | R DRAWING | MOD N° | |
| Steel Receptacle 8D series | | | | |
| ar : | | [′] PROJECT 59 | | |
| .COM This document is the property of SOURIAU it must not be reproduced or communicated without permission | | | | 1 |
| U DRG N° K41PDL-C | 1 | | SHEET | |
| B | | A | -, - | J |
| - | • | | | |

| | Т | Q | IL | т | D | 0 | |
|----------|--|-------------------------------|----|---|-------------------------|---|--|
| | | Contact Layout | | | | Ρ | anel Cutout |
| 4 | < | 31° 23 37° 41' | | | λ Σ | SQUARE FLANGE RECEPTACLE (TYPE 0) REAR MOUNTING | 2 |
| | | | | | | ØA. | ØT |
| ω | Sheil Arrangement Numb size no. cont 21 -41 4: | acts contacts rating location | | | | Dim ØA ØAA R1 ØT | |
| \frown | _ | | | | | | |
| | a | | | | | SOURIAU shall not be lia due to a use of the Pr the Specifications issued b (professional reco | roducts which which which we have a second sec |
| N | | | | | | | Country FR |
| | | | | | | PN: 8[| D021K4 |
| | | | | | | 016 First Release | |
| | | | | | ISS DAT Designed By: | E Latest modification - by Date: | |
| | | | | | TITLE | Stain | less Ste |
| _ | | | | | SCALE NA | | eral linear erances: ± |
| | | | | | SOURIA | WWW.SOU | RIAU.CO |
| | | | | | FORMAT A3 | | JRIAU 021K4: |
| l | Н | G | F | E | D | C | |

