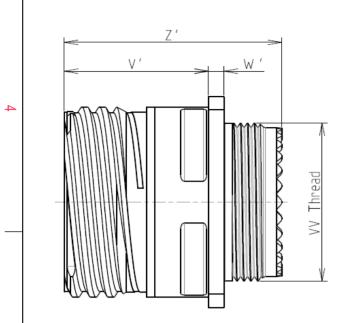
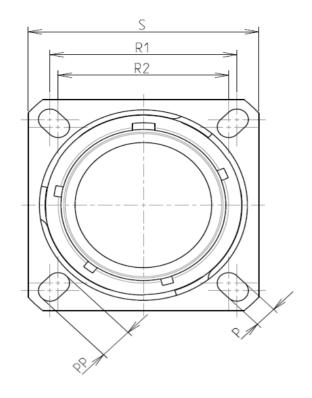

	I	۵	н <b>п</b>	m		0
--	---	---	------------	---	--	---







LAYOUT SHOWN AS

Keying Shown as example

## CHARACTERISTICS

BASIC SERIES:

SHELL SIZE : 19

PLATING : M = Nickel

Н

SHELL TYPE : Square Flange Receptacle

CONTACT TYPE : Standard Crimp Contact

ω

-Standard : Based on MIL-DTL-38999 Series III

	-Shell Material	: Composite
	-Shell Plating	: Nickel
	-Insulator	: Thermoplastic
	-Contacts	: Copper Alloy
	-Seals & Grommet	: Silicon Elastomer
N	-Contact Plating	: Gold over copper Alloy 0.8µm minimum
	-Durability	: 500 Mating cycles
	-Delivered with Souria	u contacts and Accessories
	-Temperature Range	65°C to +200°C
	-Salt Spray	: 2000 hours
	-Mass	: 25.3 g ± 10%

8D 0

G

19

Μ

32

А

F

Ν

Dim	Nominal	
Р	3.25±0.2	
PP	4.93±0.2	
R1	29.36	
R2	26.97	
S	36.5±0.3	
V'	19.5+1.4/-0	
W'	2.1/3.65	
Z'	32 Max	
VV THREAD	M28x1-6g	

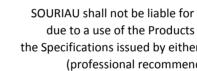
ORIENTATION : N


D

CONTACT TYPE : PIN(500 Matings)

Е

CONTACT LAYOUT : 19-32





С

σ		A						
0								
				0				
AS EXAMPLE				3				
any non-conformits which does not co	mply with							
er of the Parties or I Idation, technical n		τy						
FR	Not Listed			2				
9M32AN								
	CUSTOMF	R DRAWING	MOD N°					
	e Receptacle 8D series							
ar :		PROJECT <b>59</b>		1				
This document is the property of								
.COM it must not be reproduced or communicated without permission								
U DRG N°	1		SHEET					
M32AN-C		A	1/2	J				
<b>D</b>								

