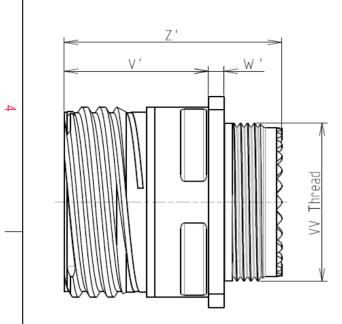
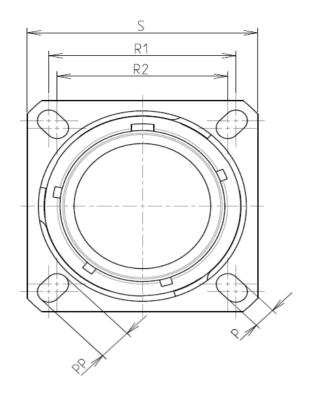
-		 	_	
_	دی	 111	0	0







LAYOUT SHOWN AS

Keying Shown as example

CHARACTERISTICS

SHELL SIZE : 19

PLATING : M = Nickel

Н

SHELL TYPE : Square Flange Receptacle

CONTACT TYPE : Standard Crimp Contact

ω

-Standard : Based on MIL-DTL-38999 Series III

	V
Л 11 S E	
	Л 11 S E

G

F

Dim Nominal P 3.25±0.2 PP 4.93±0.2 R1 29.36 R2 26.97 S 36.5±0.3 V' 19.5+1.4/-0 W' 2.1/3.65 Z' 32 Max
PP 4.93±0.2 R1 29.36 R2 26.97 S 36.5±0.3 V' 19.5+1.4/-0 W' 2.1/3.65
R1 29.36 R2 26.97 S 36.5±0.3 V' 19.5+1.4/-0 W' 2.1/3.65
R2 26.97 S 36.5±0.3 V' 19.5+1.4/-0 W' 2.1/3.65
S 36.5±0.3 V' 19.5+1.4/-0 W' 2.1/3.65
V' 19.5+1.4/-0 W' 2.1/3.65
W' 2.1/3.65
Z' 32 Max
VV THREAD M28x1-6g

ORIENTATION : E


D

CONTACT LAYOUT : 19-11

CONTACT TYPE : SOCKET(500 Matings)

Е

	SOURIAU shall not be liable for
	due to a use of the Products
t	he Specifications issued by either
	(professional recommend



	Φ		Þ			
					4	
AS EXA	AMPLE				3	
s whic er of t ndatio untry FR	non-conformit h does not co he Parties or b n, technical n Jurisd	mply with by a third part			2	
				MOD N°		
site	CUSTOMER DRAWING Receptacle 8D series NPRDS / PROJECT 859					
.COM This document is the property of SOURIAU it must not be reproduced or communicated without permission						
	DRG N° 1SE-C			SHEET 1/2		
	В		А		L	

