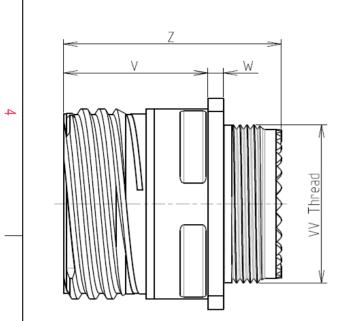
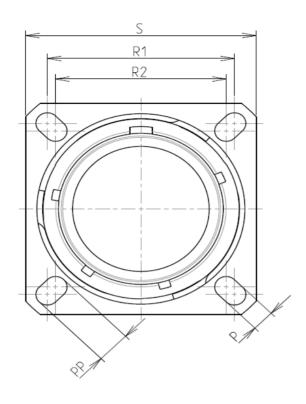

I I I I I I I I I I I I I I I I I I I	D D	н п	m	O







LAYOUT SHOWN AS

Keying Shown as example

CHARACTERISTICS

BASIC SERIES:

SHELL SIZE : 17

PLATING : S = Nickel

Н

SHELL TYPE : Square Flange Receptacle

CONTACT TYPE : Standard Crimp Contact

ယ

-Standard : Based on MIL-DTL-38999 Series III

\sim				
	-Shell Material	: Stainless Steel		
	-Shell Plating	: Nickel		
	-Insulator	: Thermoplastic		
	-Contacts	: Copper Alloy		
	-Seals & Grommet	: Silicon Elastomer		
N	-Contact Plating	: Gold over copper Alloy 0.8µm minimum		
	-Durability	: 500 Mating cycles		
	-Delivered with Souriau contacts and Accessories			
	-Temperature Range	65°C to +200°C		
	-Salt Spray	: 500 hours		
	-Mass	: 69.58 g ± 10%		

8D 0

G

17

-

S

75

А

F

С

P 3.25±0.2 PP 4.93±0.2 R1 26.97 R2 24.61 S 33.3±0.3 V 20.83+0/-1.25 W 2.1/2.5 Z 31.5 Max /V THREAD M25x1-6g	Dim	Nominal
R1 26.97 R2 24.61 S 33.3±0.3 V 20.83+0/-1.25 W 2.1/2.5 Z 31.5 Max	Р	3.25±0.2
R2 24.61 S 33.3±0.3 V 20.83+0/-1.25 W 2.1/2.5 Z 31.5 Max	PP	4.93±0.2
S 33.3±0.3 V 20.83+0/-1.25 W 2.1/2.5 Z 31.5 Max	R1	26.97
V 20.83+0/-1.25 W 2.1/2.5 Z 31.5 Max	R2	24.61
W 2.1/2.5 Z 31.5 Max	S	33.3±0.3
Z 31.5 Max	V	20.83+0/-1.25
	W	2.1/2.5
V THREAD M25x1-6g	Z	31.5 Max
	/V THREAD	M25x1-6g

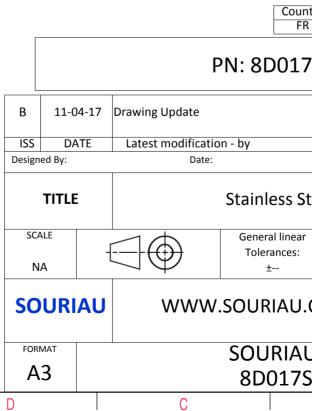
ORIENTATION : C

CONTACT TYPE : PIN(500 Matings)

Е

CONTACT LAYOUT : 17-75

SOURIAU shall not be liable for due to a use of the Products the Specifications issued by either (professional recommend



	Φ		A		
					4
AS EXA	AMPLE				3
s which er of t ndation untry FR	non-conformit ch does not co he Parties or b on, technical n Jurisd	mply with by a third par	ty		2
		CUSTONE		MOD N°	
	customer drawing eel Receptacle 8D series				
ar :	NPRDS / PROJECT 859				
J.CC	DM	it mus	cument is the prop SOURIAU st not be reproduc icated without pe	ed or	1
	DRG N°			SHEET	
57	5AC-C			1/2	J
	В		А		

		۵	н г	m		0	
		Contact Layout				I	Panel Cuto
4		75 () ()			λ ~	SQUARE FLANGE RECEPTACLE (TYPE 0)	
	Ctc A B	2#8 Triax 17-75 X Y 0 4.75 0 -4.75			<u>_</u>	Max. thickness panel for receptacle: Ty	_Ø⊺ ype 0: front m
S						Dim ØA ØAA	
						R1 ØT	
	-				[
	3					SOURIAU shall not be li due to a use of the F the Specifications issued (professional rec	Products w by either
N						PN: 8	Coun FR 3D017
					ISS DATE	-	
					Designed By:	Date:	nless St
-					SCALE NA		neral linear Ilerances: ±
					FORMAT		
			1		A3	80	URIAL
	Н	G	F	E	D	C	

