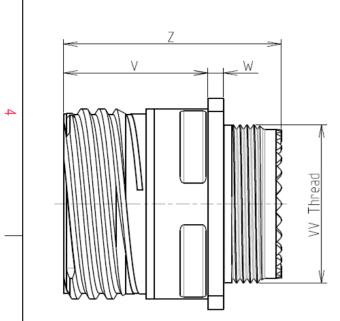
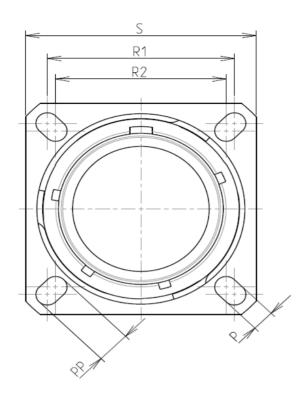
T	G	п	m	0







LAYOUT SHOWN AS

Keying Shown as example

## CHARACTERISTICS

-Salt Spray

BASIC SERIES:

SHELL SIZE : 17

SHELL TYPE : Square Flange Receptacle

PLATING : K = Passivated

Н

CONTACT TYPE : Standard Crimp Contact

ယ

 $\sim$ 

-Standard : Based on MIL-DTL-38999 Series III

-Shell Material	: Stainless Steel				
-Shell Plating	: Passivated				
-Insulator	: Thermoplastic				
-Contacts	: Copper Alloy				
-Seals & Grommet	: Silicon Elastomer				
-Contact Plating	: Gold over copper Alloy 0.8µm minimum				
-Durability	: 500 Mating cycles				
-Delivered with Souriau contacts and Accessories					
-Temperature Range	-65°C to +200°C				

: 500 hours

8D 0

G

17

Κ

20

S

F

А

Connector dimension			
Dim	Nominal		
Р	3.25±0.2		
PP	4.93±0.2		
R1	26.97		
R2	24.61		
S	33.3±0.3		
V	20.83+0/-1.25		
W	2.1/2.5		
Z	31.5 Max		
VV THREAD	M25x1-6g		

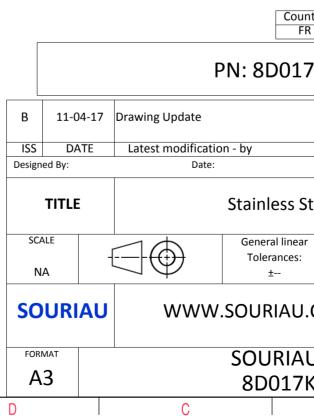
**ORIENTATION : A** 

CONTACT LAYOUT : 17-20

CONTACT TYPE : SOCKET(500 Matings)

Е

SOURIAU shall not be liable for due to a use of the Products the Specifications issued by either (professional recommend



	Ξ		А			
					4	
					3	
IS EXA	AMPLE					
s whic er of t idatio	any non-conformity or damage which does not comply with or of the Parties or by a third party dation, technical notice.)					
untry FR	Jurisd	iction & Cont Not Listed	rol List		2	
7K20SA						
		CUSTOMF		MOD N°		
Stee	customer drawing teel Receptacle 8D series					
ar			PROJECT			
			59	perty of	1	
This document is the property of SOURIAU it must not be reproduced or communicated without permission						
	DRG N°			SHEET		
′K2	OSA-C			1/2	J	
	В		А			

	Ŧ	۵	<u>п</u>	m	D	0
4	(	Contact Layout 20*			τ. Σ	SQUARE FLANGE RECEPTACLE (TYPE 0)
		16#22D	-		4	
	0.5	17-20	-			ØT
	Ctc	X Y 0 5.51	-			Max. thickness panel for receptacle: Type 0: front m
	AB	3.17 0	-			
	C	0 -5.51	-			Dim
	D	-3.17 0	-			ØA
ω	1	4.16 7.06	-			ØAA
	2	4.29 4.29	1			R1 ØT
	3	7.11 4.03	]			
	4	8.05 1.4				
	5	8.05 -1.4				
-	_ 6	7.11 -4.03	-			
	7	4.29 -4.29	-			SOURIAU shall not be liable for a
	8	4.16 -7.06	-			due to a use of the Products v the Specifications issued by either
	9	-4.16 -7.06	-			(professional recommend
	10	-4.29 -4.29	-			
N	11	-7.11 -4.03	-			Coun
10	12	-8.05 -1.4 -8.05 1.4	-			
	13	-7.11 4.03	-			PN: 8D017
	14	-4.29 4.29	-			110.00017
	15	-4.16 7.06	-		B 11-04-	-17 Drawing Update
	10	1120 7100	1			
					ISS DAT Designed By:	E Latest modification - by Date:
					TITLE	Stainless S
<u> </u>					SCALE NA	General linear Tolerances:
					SOURIA	WWW.SOURIAU.
					FORMAT A3	SOURIAI 8D017I
l	Н	G	F	E	7 D	C
	•••		•	-	_	

