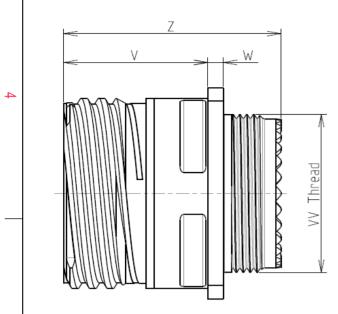
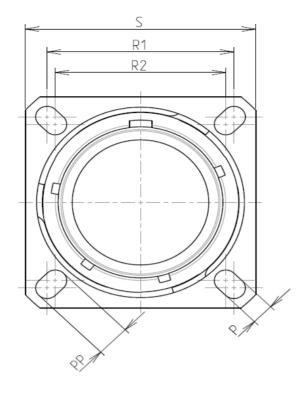
| | т | Q | п | m | 0 | 1 |
|--|---|---|---|---|---|---|
| | | | | | | |







LAYOUT SHOWN AS

Keying Shown as example

CHARACTERISTICS

-Salt Spray

BASIC SERIES:

SHELL SIZE : 15

SHELL TYPE : Square Flange Receptacle

PLATING : X = Without Plating

Н

CONTACT TYPE : Standard Crimp Contact

-Mass

ယ

 \sim

-Standard : Based on MIL-DTL-38999 Series III

| -Shell Material | : Composite | | | |
|--|--|--|--|--|
| -Shell Plating | : Without Plating | | | |
| -Insulator | : Thermoplastic | | | |
| -Contacts | : Copper Alloy | | | |
| -Seals & Grommet | : Silicon Elastomer | | | |
| -Contact Plating | : Gold over copper Alloy 0.8µm minimum | | | |
| -Durability | : 500 Mating cycles | | | |
| -Delivered with Souriau contacts and Accessories | | | | |
| -Temperature Range | _: -65°C to +175°C | | | |

: 2000 hours

: 17.2 g ± 10%

8D 0

G

15

Х

35

А

F

С

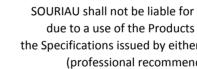
| Connector dimension | | | |
|---------------------|---------------|--|--|
| Dim | Nominal | | |
| Р | 3.25±0.2 | | |
| PP | 4.39±0.2 | | |
| R1 | 24.61 | | |
| R2 | 23.01 | | |
| S | 31±0.3 | | |
| V | 20.83+0/-1.25 | | |
| W | 2.1/2.5 | | |
| Z | 31.5 Max | | |
| VV THREAD | M22x1-6g | | |


ORIENTATION : C

CONTACT TYPE : PIN(500 Matings)

Е

CONTACT LAYOUT : 15-35





| | ω | | A | | _ | |
|--|---|-----------------------------------|-------------------------------|--------|---|--|
| | | | | | 4 | |
| AS EXA | AMPLE | | | | 3 | |
| s which er of t indation untry FR | non-conformit th does not co he Parties or t on, technical n Jurisd | mply wit by a thiro otice.) | th d party Control List | | 2 | |
| | | CUST | | MOD N° | | |
| site | CUSTOMER DRAWING Receptacle 8D series | | | | | |
| ar : | NPRDS / PROJECT 859 | | | | | |
| This document is the property of SOURIAU it must not be reproduced or communicated without permission | | | | _ 1 | | |
| | DRG N° | | | SHEET | | |
| ×3 | 5AC-C | | A | 1/2 | J | |
| | | | | | | |

| - | т | ۵ | г | m | D | 0 | |
|----------|---|--|--|---|---|---|------------------------------|
| | | Contact Layout | | | | P | anel Cutout |
| 4 | -x | | | | 2 | SQUARE FLANGE RECEPTACLE (TYPE 0) REAR MOUNTING | |
| | Contact position ID Loo X-axis (mm) 1 +.045 (1.14) 2 +.123 (3.12) 3 +.211 (5.36) 4 +.254 (6.45) 5 200 (0.70) 6 +.247 (6.27) 7 +.200 (5.08) 8 +.130 (3.30) 9 +.045 (1.14) 10 045 (1.14) | $\begin{array}{c c c c c c c c c c c c c c c c c c c $ | 2) 7) 3) 7) 7) 7) 7) 7) 7) 7) 7) 7) 7) | | ₩ ₩ | | <u>ØT</u> |
| ω | 11 -130 (3.30) 12 -200 (5.08) 13 -247 (6.27) 14 -266 (6.76) 15 -254 (6.27) 16 -211 (5.36) 17 -123 (3.12) 18 -045 (1.14) 19 +.045 (1.14) | -232 (5.89) 30 045 (1.14) +.172 (4.3 -175 (4.45) 31 +.045 (1.14) +.074 (1.8 098 (2.49) 32 +.090 (2.29) 004 (0.1 010 (25) 33 +.045 (1.14) 082 (2.0 | 7) 3) 3) 1) | | | Dim ØA ØAA R1 ØT | |
| | 1 | | | | | | |
| | | | | | | SOURIAU shall not be lia due to a use of the Pi the Specifications issued b (professional reco | roducts whi by either of |
| N | | | | | | | Country FR |
| | | | | | | | D015X |
| | | | | | A 17-10-201 ISS DATE Designed By: | L6 First Release Latest modification - by Date: | |
| | | | | | TITLE | Сог | mposite |
| <u> </u> | | | | | SCALE NA | | eral linear erances: ± |
| | | | | | SOURIAL | J WWW.SOU | RIAU.CO |
| | | | | | FORMAT A3 | | JRIAU 0015X3 |
| L | Н | G | F | E | D | C | |

