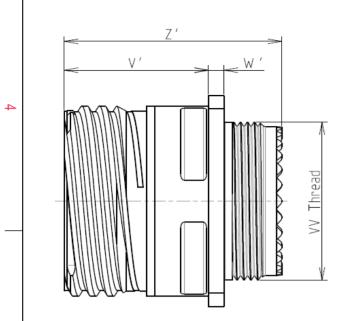

т	۵	н п	т	0







LAYOUT SHOWN AS

Keying Shown as example

CHARACTERISTICS

BASIC SERIES:

SHELL SIZE : 15

PLATING : M = Nickel

Н

SHELL TYPE : Square Flange Receptacle

CONTACT TYPE : Standard Crimp Contact

ယ

-Standard : Based on MIL-DTL-38999 Series III

	-Shell Material	: Composite			
	-Shell Plating	: Nickel			
2	-Insulator	: Thermoplastic			
	-Contacts	: Copper Alloy			
	-Seals & Grommet	: Silicon Elastomer			
	-Contact Plating	: Gold over copper Alloy 0.8µm minimum			
	-Durability	: 500 Mating cycles			
	-Delivered with Souriau contacts and Accessories				
	-Temperature Range	 -65°C to +200°C 			
	-Salt Spray	: 2000 hours			
	-Mass	: 17.1 g ± 10%			

8D 0

G

15

Μ

19

Ρ

F

Ν

Dim	Nominal
Р	3.25±0.2
PP	4.39±0.2
R1	24.61
R2	23.01
S	31±0.3
V'	19.5+1.4/-0
W'	2.1/3.65
Ζ'	32 Max
VV THREAD	M22x1-6g


ORIENTATION : N

CONTACT TYPE : PIN(500 Matings)

Е

CONTACT LAYOUT : 15-19

SOURIAU shall not be liable for due to a use of the Products the Specifications issued by either (professional recommend



Φ		>			
			4		
AS EXAMPLE			3		
any non-conformit which does not co or of the Parties or b ndation, technical n untry Jurisc R 5M19PN	mply with by a third party		2		
	CUSTOMER DRAWING	MOD N°			
ite Receptacl	e Receptacle 8D series				
ar	NPRDS / PROJECT 859		1		
J.COM	COM This document is the property of SOURIAU it must not be reproduced or communicated without permission				
U DRG N°	1	SHEET			
M19PN-C	A	1/2	J		
U					

	工	۵	וד	m	D	0	
		Contact Layout				Pa	anel Cutou
4		$\begin{array}{c} & & & \\ & & & & \\ & & & \\ & & & \\ & & & \\ & & & \\ & & & \\ & & & \\ & & & \\ & & & \\ & & & \\ & & & \\ & & & \\ & & & & \\ & & & & \\ & & & \\ & & & & \\ & & & & \\ & & & & \\ & & & & \\ & & & & \\$			λ Σ	SQUARE FLANGE RECEPTACLE (TYPE 0) REAR MOUNTING	
	Contact position ID X-axis (mm) A +.000 (0.00 B +.130 (3.3) C 152 (4.42) D +.260 (6.6) E +.195 (4.92) F F.130 (3.3) G +.003 (3.3) J J.155 (4.92)	$\begin{array}{cccccccccccccccccccccccccccccccccccc$			¥	\øA	<u>ðī</u>
	Shell Arrangement 1 size no. 15 -19	Number of contacts Size contacts Service rating Contact location Supersedes 19 20 I All MS20052-19				Dim ØA	
ယ			-			ØAA R1	
						ØT	
						SOURIAU shall not be lia due to a use of the Pr the Specifications issued b (professional reco	oducts wh y either of ommendat
N							Countr FR
						PN: 80	0015N
					A 12-10-2	2016 First Release	
	-				ISS DAT		
					Designed By:	Date:	
					TITLE	Cor	nposite
_					SCALE NA	-{	ral linear rrances: ±
					SOURIA	WWW.SOUF	RIAU.C
					FORMAT		JRIAU
		-	_	F	A3	8D0	015M
	Н	G	F	E	D	C	

