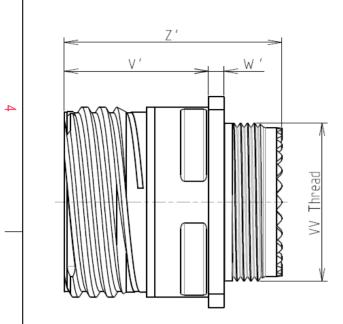

т	۵	н п	т	0







LAYOUT SHOWN AS

Keying Shown as example

CHARACTERISTICS

BASIC SERIES:

SHELL SIZE : 15

PLATING : M = Nickel

Н

SHELL TYPE : Square Flange Receptacle

CONTACT TYPE : Standard Crimp Contact

ω

-Standard : Based on MIL-DTL-38999 Series III

	-Shell Material	: Composite			
	-Shell Plating	: Nickel			
2	-Insulator	: Thermoplastic			
	-Contacts	: Copper Alloy			
	-Seals & Grommet	: Silicon Elastomer			
	-Contact Plating	: Gold over copper Alloy 0.8µm minimum			
	-Durability	: 500 Mating cycles			
	-Delivered with Souriau contacts and Accessories				
	-Temperature Range	65°C to +200°C			
	-Salt Spray	: 2000 hours			
	-Mass	: 17.4 g ± 10%			

8D 0

G

15

Μ

15

А

F

D

Connector dimension			
Dim	Nominal		
Р	3.25±0.2		
PP	4.39±0.2		
R1	24.61		
R2	23.01		
S	31±0.3		
V'	19.5+1.4/-0		
W'	2.1/3.65		
Ζ'	32 Max		
V THREAD	M22x1-6g		


ORIENTATION : D

CONTACT TYPE : PIN(500 Matings)

Е

CONTACT LAYOUT : 15-15

SOURIAU shall not be liable for due to a use of the Products the Specifications issued by either (professional recommend



	Ξ		A		
					4
S EXA	AMPLE				3
whice er of t idatic untry R	non-conformit ch does not co che Parties or b on, technical no Jurisd	mply with by a third part			2
		CUSTOME	R DRAWING	MOD N°	
ite	ite Receptacle 8D series				
ar	NPRDS / PROJECT 859				
J.CC	.COM This document is the property of SOURIAU it must not be reproduced or communicated without permission				
	DRG N°			SHEET	
M1	.5AD-C	I		1/2]
	В		А		

		۵	ات	m		0	
		Contact Layout				Panel C	Cutout
4	-×	$\begin{array}{c} & & & & & \\ & & & & & \\ & & & & \\ & & & & \\ & & & & \\ & & & & \\ & & & & \\ & & &$			1	SQUARE FLANGE RECEPTACLE (TYPE 0) REAR MOUNTING	
	E +1.26 (3.20) F +0.01 (0.0) G -126 (3.20) H -218 (5.54)	Y-axis (mm) Contact position ID X-axis (mm) Y-axis (mm) +225 (5.72) J -244 (6.20) +014 (0.36) +140 (3.56) K -224 (6.20) +014 (0.36) +014 (0.36) L -100 (2.54) +225 (5.72) -113 (2.67) M +000 (00) +140 (3.56) -209 (5.31) N +110 (2.79) +040 (1.02) -245 (6.22) P +000 (00) -0.77 (1.86) -209 (5.31) R -110 (2.79) +040 (1.02) -113 (2.87) ber of Size Service Contact Supersedes			₩ ₩	ØA_	2
ى	45 45	tacts contacts rating location 1 16 I P 14 20 I All other MS20052-15				Dim ØA ØAA R1 ØT	
	-					SOURIAU shall not be liable fo due to a use of the Product the Specifications issued by eith (professional recomme	ts whi her of
N							ountry FR
					A 12-10-20 ISS DATE Designed By:	16 First Release Latest modification - by Date:	
_					TITLE SCALE NA	Compo General line Tolerances ±	ear
					SOURIA		
					FORMAT A3	SOURI/ 8D015	
	Н	G	F	E	D	C	

