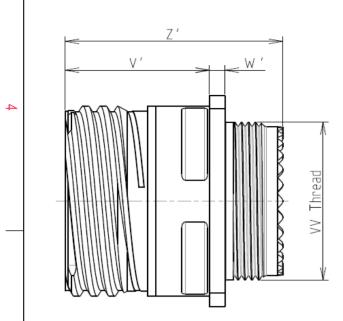
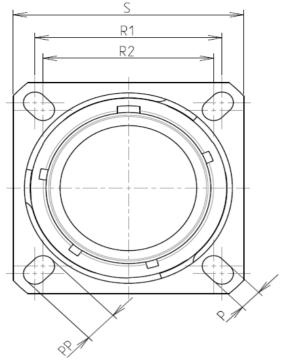

т	۵	п	m	0







CHARACTERISTICS

ω

 \sim

_

-Salt Spray

BASIC SERIES:

SHELL SIZE: 15

Н

SHELL TYPE : Square Flange Receptacle

CONTACT TYPE : Standard Crimp Contact

PLATING : J = Olive drab Cadmium

-Standard : Based on MIL-DTL-38999 Series III

-Shell Material	: Composite
-Shell Plating	: Olive drab Cadmium
-Insulator	: Thermoplastic
-Contacts	: Copper Alloy
-Seals & Grommet	: Silicon Elastomer
-Contact Plating	: Gold over copper Alloy $0.8 \mu m$ minimum
-Durability	: 500 Mating cycles
-Delivered with Souriau	contacts and Accessories
-Temperature Range	65℃ to +175℃

: 2000 hours

8D 0

G

-

Dim	Nominal		
Р	3.25±0.2		
PP	4.39±0.2		
R1	24.61		
R2	23.01		
S	31±0.3		
V'	19.5+1.4/-0		
W'	2.1/3.65		
Z'	32 Max		
V THREAD	M22x1-6g		

г т	r	п		D	I	0	I	σ	A		
	·			~]
	S R1 R2 I I I I I I I I I I I I I I I I I I						YOUT SHOWN	N AS EXAMPLE			4
Keying Show	n as example										
Keying Showi			1								
	Connector Dim	dimension Nominal	-								
	P	3.25±0.2				SOURIALI shall r	not he liable	for any non-conformit	y or damage		
	PP R1	4.39±0.2 24.61	-					icts which does not co			
	R2	23.01						ther of the Parties or b			
	S V'	31±0.3 19.5+1.4/-0	-			(professio	onal recomm	nendation, technical n	otice.)		
		2.1/3.65	-					Country Jurisd	liction & Control List)]	
minimum	Z'	32 Max						FR FR	Not Listed	_	2
	VV THREAD	M22x1-6g	J			P	PN: 8D0)15J18HD			
					12 40 2040						
				A	12-10-2016	First Release					
				ISS	DATE	Latest modificatio	on - by	Ι		MOD N°	
				Designe	ed By:	Date:			CUSTOMER DRAWING		
				TITLE Composite Receptacle 8D series				e 8D series			
15 J 18 H D				SCA	-	$\square \bigoplus$	General li Tolerano		NPRDS / PROJECT 859		
				N/	4	$\square \Psi$	±			porty of	1
	CONT	ORIENTATION : D CONTACT TYPE : PIN (1500 Matings)		SOURIAU		WWW.SOURIAU.CO		U.COM	This document is the property SOURIAU it must not be reproduced or communicated without permiss		
CONTACT LAYOUT : 15-18			FORMAT				NAU DRG N°		SHEET	-	
I			501.13-10	A				15J18HD-C		1/2	
F		E	1	D		С		B	A		J
	ı	-	1	-	1	~	I	5			

	工	۵ ۵	нт.	m	D		C	
		Contact Layout						Panel Cutou
4		$\begin{array}{c} & & & & \\ & & & & \\ & & & & \\ & & & \\ & & & \\ & & & \\ & & & \\ & & & \\ & & & \\ & & & \\ &$				SQUARE FLAI	NGE RECEPTACLE (REAR MOUNTING R1	
		Y-axis (mm) Contact position ID X-axis (mm) Y-axis (mm) +.252 (6.40) K 195 (4.95) +.113 (2.87) +.113 (2.87) L 065 (1.65) +.252 (6.40) +.000 (0.00) M 065 (1.65) +.252 (6.42) 113 (2.87) N +.065 (1.65) +.113 (2.87) 225 (5.72) P +.130 (3.30) +.000 (0.00) 225 (5.72) R +.065 (1.65) 113 (2.87) 225 (5.72) R 065 (1.65) 113 (2.87) 113 (2.87) T 130 (3.30) +.000 (0.00) +.000 (0.00) U +.000 (0.00) +.000 (0.00)	7					
ယ	size no. co	mber of Size Service Contact Supersedes intacts contacts rating location 18 20 1 All MS20052-18						Dim ØA ØAA R1 ØT
							due to a use	not be liable for any of the Products wh issued by either of
22								onal recommendati Country FR
					A 1 ISS	2-10-2016 First R DATE Late		PN: 8D015J
					Designed	By:	Date:	Composite
4					SCALE NA		() www.	General linear Tolerances: ±
		1			FORMA A3			SOURIAU 8D015J1
	Н	l G	l F	E	D		С	

