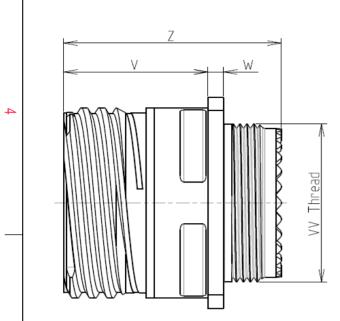
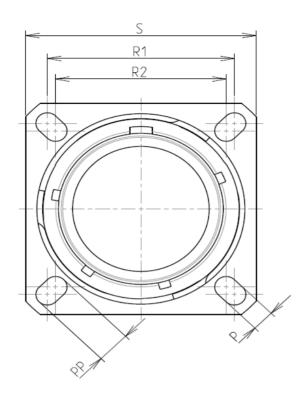
<b>二</b>	G	П	m	D	C C







LAYOUT SHOWN AS

Keying Shown as example

## CHARACTERISTICS

-Mass

BASIC SERIES:

SHELL SIZE : 13

SHELL TYPE : Square Flange Receptacle

PLATING : K = Passivated

Н

CONTACT TYPE : Standard Crimp Contact

ယ

-Standard : Based on MIL-DTL-38999 Series III

	-Shell Material	: Stainless Steel		
	-Shell Plating	: Passivated		
	-Insulator	: Thermoplastic		
	-Contacts	: Copper Alloy		
	-Seals & Grommet	: Silicon Elastomer		
N	-Contact Plating	: Gold over copper Alloy 0.8µm minimum		
	-Durability	: 500 Mating cycles		
	-Delivered without Souriau contacts			
	-Temperature Range	65°C to +200°C		
	-Salt Spray	: 500 hours		

: 36.58 g ± 10%

8D 0

G

13

Κ

98

Ρ

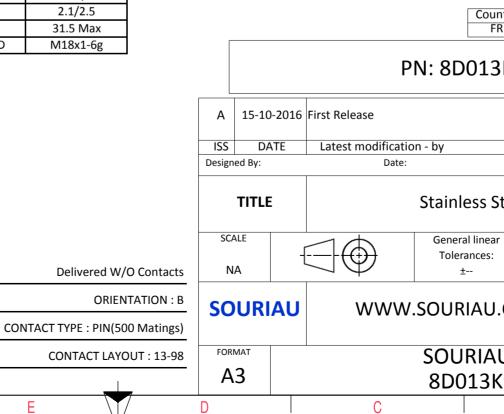
F

В L

Connector dimension			
Dim	Nominal		
Р	3.25±0.2		
PP	4.93±0.2		
R1	23.01		
R2	20.62		
S	28.6±0.3		
V	20.83+0/-1.25		
W	2.1/2.5		
Z	31.5 Max		
VV THREAD	M18x1-6g		

Е

SOURIAU shall not be liable for due to a use of the Products the Specifications issued by either (professional recomment



σ		A			
				4	
AS EXAMPLE				3	
any non-conformits which does not co er of the Parties or I adation, technical n untry Jurisco R 3K98PBL	mply with by a third par	ty trol List		2	
	CUSTOME	R DRAWING	MOD N°		
Steel Receptacle 8D series					
ar	NPRDS / PROJECT 859				
.COM This document is the property of SOURIAU it must not be reproduced or communicated without permission				1	
U DRG N° K98PBL-C	1		SHEET		
B		A	,	J	
<u> </u>					

		۵	٣	m	D	0	
		Contact Layout					Panel Cutout
4	د.	$x_{1} \begin{pmatrix} \bullet & \bullet \\ \bullet \\$			- 	SQUARE FLANGE RECEPTACLE (T REAR MOUNTING	TYPE O)
	Contro position A B C C D C C D F F G G H J J K	In ID         (mm)         (mm)           +.000 (0.00)         +.195 (4.95)           +.125 (3.18)         +.150 (3.81)           +.193 (4.90)         +.030 (0.76)           +.104 (4.17)        105 (2.67)           +.000 (0.00)        135 (3.43)          164 (4.17)        105 (2.67)          193 (4.90)         +.030 (0.76)          125 (3.18)         +.150 (3.81)           +.056 (1.65)        015 (0.38)			₩ ₩		
ى نى	Shell Arrangement N size no. cc	065 (1.65)    015 (0.38)       lumber of contacts     Size rating     Contact location     Supersedes       10     20     I     All     MS20051-98					Dim ØA ØAA R1 ØT
						due to a use on the Specifications	ot be liable for any of the Products whi issued by either of onal recommendation
N							Country FR
						PI	N: 8D013K
	-				A 15-10-201 ISS DATE Designed By:	16 First Release Latest modification Date:	n - by
					TITLE		Stainless Ste
<u> </u>					SCALE NA		General linear Tolerances: ±
					SOURIAL	J www.	SOURIAU.CO
					FORMAT A3		SOURIAU 8D013K9
	Н	G	F	E	D	С	

