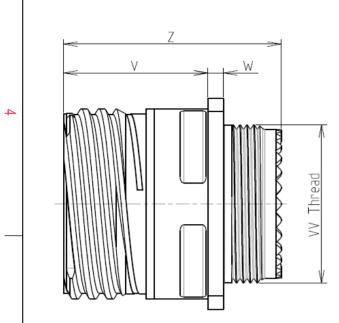
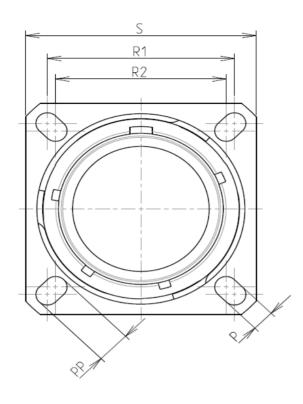
Ŧ	۵	нт – – – – – – – – – – – – – – – – – – –	m	0







LAYOUT SHOWN AS

Keying Shown as example

## CHARACTERISTICS

-Mass

BASIC SERIES:

SHELL SIZE : 13

SHELL TYPE : Square Flange Receptacle

PLATING : K = Passivated

Н

CONTACT TYPE : Standard Crimp Contact

ယ

-Standard : Based on MIL-DTL-38999 Series III

/	-Shell Material	: Stainless Steel			
22	-Shell Plating	: Passivated			
	-Insulator	: Thermoplastic			
	-Contacts	: Copper Alloy			
	-Seals & Grommet	: Silicon Elastomer			
	-Contact Plating	: Gold over copper Alloy 0.8µm minimum			
	-Durability	: 500 Mating cycles			
	-Delivered without Souriau contacts				
	-Temperature Range	: -65°C to +200°C			
	-Salt Spray	: 500 hours			

: 39.64 g ± 10%

8D 0

G

13

Κ

26

S

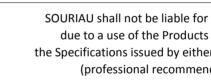
F


D

L

Connector dimension			
Dim	Nominal		
Р	3.25±0.2		
РР	4.93±0.2		
R1	23.01		
R2	20.62		
S	28.6±0.3		
V	20.83+0/-1.25		
W	2.1/2.5		
Z	31.5 Max		
VV THREAD	M18x1-6g		

Е





	ω		Þ		_
					4
AS EXA	AMPLE				3
s which er of t indation untry FR	non-conformit th does not co he Parties or t on, technical n Jurisc	mply with by a third part			2
				MOD N°	
Stee	CUSTOMER DRAWING eel Receptacle 8D series NPRDS / PROJECT 859				
This document is the property of SOURIAU it must not be reproduced or communicated without permission SHEET					1
	SDL-C			1/2	
	В		А		L

_	Т	۵	п –	m	D	<b>O</b>
		Contact Layout				Panel Cutou
4		26			Σ	SQUARE FLANGE RECEPTACLE (TYPE 0) REAR MOUNTING
_		2#12 6#22D	1		y	
ω	Ctc A B C D E F 1 2	13-26   X Y   0 3.47   2.47 4.34   2.47 -4.34   0 -3.47   -2.47 -4.34   -2.47 4.34   3.25 0   -3.25 0				Dim ØA ØA R1 ØT
	F					SOURIAU shall not be liable for any
						due to a use of the Products wh the Specifications issued by either of (professional recommendat
S						PN: 8D013K
					A 15-10-20 ISS DATE	016 First Release
					Designed By:	Date: Stainless Ste
_ <b>_</b>					SCALE NA	General linear Tolerances:
					SOURIA	U WWW.SOURIAU.C
					FORMAT A3	SOURIAU 8D013K2
	Н	G	F	E	D	C

