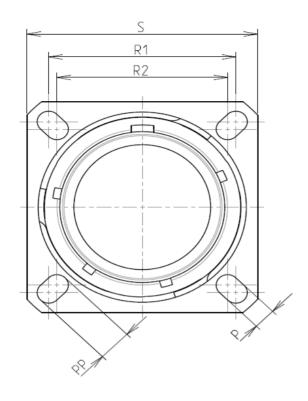
Ŧ	۵	н п	m	0







LAYOUT SHOWN AS

Keying Shown as example

CHARACTERISTICS

-Salt Spray

BASIC SERIES:

SHELL SIZE : 11

SHELL TYPE : Square Flange Receptacle

PLATING : X = Without Plating

Н

CONTACT TYPE : Standard Crimp Contact

-Mass

ယ

 \sim

-Standard : Based on MIL-DTL-38999 Series III

-Shell Material	: Composite			
-Shell Plating	: Without Plating			
-Insulator	: Thermoplastic			
-Contacts	: Copper Alloy			
-Seals & Grommet	: Silicon Elastomer			
-Contact Plating	: Gold over copper Alloy 0.8µm minimum			
-Durability	: 500 Mating cycles			
-Delivered with Souriau contacts and Accessories				
-Temperature Range	65℃ to +175℃			

: 2000 hours

: 9.1 g ± 10%

8D 0

G

11

Х

22

А

F

D

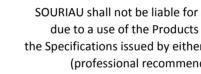
Dim	Nominal		
Р	3.25±0.2		
PP	4.93±0.2		
R1	20.62		
R2	18.26		
S	26.2±0.3		
V	20.83+0/-1.25		
W	2.1/2.5		
Z	31.5 Max		
VV THREAD	M15x1-6g		


ORIENTATION : D

CONTACT TYPE : PIN(500 Matings)

Е

CONTACT LAYOUT : 11-22





IX22AD 2 IX22AD MOD N° CUSTOMER DRAWING Site Receptacle 8D series ir NPRDS / PROJECT 859 I.COM							
SEXAMPLE 3 any non-conformity or damage which does not comply with ro of the Parties or by a third party dation, technical notice.) 2 Intry Jurisdiction & Control List 2 IX22AD MOD N° 2 It Receptacle 8D series MOD N° 1 It Receptacle 8D series MOD N° 1 It Receptacle 8D series MOD N° 1 It Receptacle 8D series It must not be reproduced or communicated without permission 1 IV DRG N° SHEET 1/2		Φ		Þ			
any non-conformity or damage which does not comply with er of the Parties or by a third party dation, technical notice.) INTY Jurisdiction & Control List R Not Listed 1X22AD CUSTOMER DRAWING ite Receptacle 8D series r NPRDS / PROJECT 859 COM CUSTOMENT is the property of SOURIAU it must not be reproduced or communicated without permission AU DRG N° SHEET 1/2			1 1 1 1 1 1 1 1 1 1 1 1 1 1 1 1 1 1 1			4	
which does not comply with or of the Parties or by a third party dation, technical notice.) antry Jurisdiction & Control List R Not Listed 1 MOD N° CUSTOMER DRAWING MOD N° CUSTOMER DRAWING MOD N° Ite Receptacle 8D series NPRDS / PROJECT 859 Ite Nord N° SOURIAU ite must not be reproduced or communicated without permission AU DRG N° SHEET 1/2	AS EXA	AMPLE				3	
CUSTOMER DRAWING Site Receptacle 8D series Interview of Sourian Series Interview of Sourian Series Interview of Sourian Series Interview of Sourian Sourian Sourian Sourian Sourian Sourian Sourian Series Interview of Sourian Sourian Sourian Sourian Sourian Series Interview of Sourian Sourian Sourian Sourian Sourian Series Interview of Series	s whic er of t ndatio untry FR	h does not co he Parties or b n, technical n Jurisd	mply wi by a thir otice.) liction &	th d party Control List		2	
Site Receptacle 8D series Image: NPRDS / PROJECT 859 Image: NPRDS / PROJECT SOURIAU Image: NPRDS / PROJECT							
859 1 This document is the property of SOURIAU it must not be reproduced or communicated without permission 1 <td>site</td> <td colspan="6"></td>	site						
This document is the property of SOURIAU it must not be reproduced or communicated without permission U DRG N° X22AD-C	ar :						
X22AD-C 1/2	J.COM This document is the property of SOURIAU it must not be reproduced or						
	U DRG N°						
	X22			٨	1/2		
		U		Α			

,						
		Contact Layout				Panel Cut SQUARE FLANGE RECEPTACLE (TYPE 0) REAR MOUNTING
4	(0 0 0 0 0 0 0 0 0 0 0 0 0 0 0 0 0 0 0			22	REAR MOUNTING
	Ctc A B	4#22D 11-22 X Y 1.905 1.905 1.905 -1.905			¥	
ω	C D	-1.905 -1.905 -1.905 1.905				Dim ØA ØAA R1 ØT
	1					
						SOURIAU shall not be liable for due to a use of the Products the Specifications issued by either (professional recommend
N						PN: 8D012
						016 First Release
					ISS DATE Designed By: TITLE	E Latest modification - by Date: Composi
<u> </u>					SCALE NA	General linear Tolerances:
					SOURIA	
		1	1		FORMAT A3	SOURIA 8D0112
	Н	G	F	E	D	C

Т

ш

т

G

0

