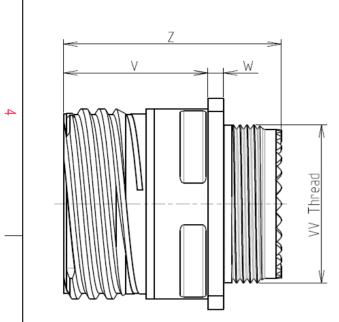
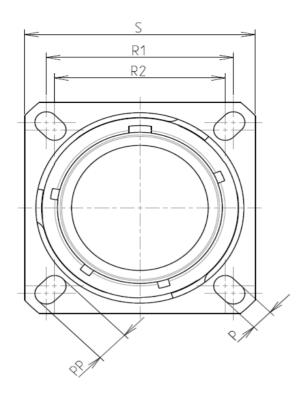
—	۵	П	m	D	0







LAYOUT SHOWN AS

Keying Shown as example

CHARACTERISTICS

BASIC SERIES:

SHELL SIZE : 11

PLATING : S = Nickel

Н

SHELL TYPE : Square Flange Receptacle

CONTACT TYPE : Standard Crimp Contact

ယ

-Standard : Based on MIL-DTL-38999 Series III

-					
	-Shell Material	: Stainless Steel			
	-Shell Plating	: Nickel			
	-Insulator	: Thermoplastic			
	-Contacts	: Copper Alloy			
	-Seals & Grommet	: Silicon Elastomer			
N	-Contact Plating	: Gold over copper Alloy 0.8µm minimum			
	-Durability	: 500 Mating cycles			
	-Delivered with Souriau contacts and Accessories				
	-Temperature Range	 -65°C to +200°C 			
	-Salt Spray	: 500 hours			
	-Mass	: 30.86 g ± 10%			

8D 0

G

11

S

22

S

F

Ν

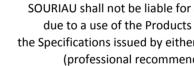
Dim Nominal P 3.25±0.2 PP 4.93±0.2 R1 20.62 R2 18.26 S 26.2±0.3 V 20.83+0/-1.25 W 2.1/2.5 Z 31.5 Max	P 3.25±0.2 PP 4.93±0.2 R1 20.62 R2 18.26 S 26.2±0.3 V 20.83+0/-1.25 W 2.1/2.5	3.25±0.2
PP 4.93±0.2 R1 20.62 R2 18.26 S 26.2±0.3 V 20.83+0/-1.25 W 2.1/2.5	PP 4.93±0.2 R1 20.62 R2 18.26 S 26.2±0.3 V 20.83+0/-1.25 W 2.1/2.5 Z 31.5 Max	
R1 20.62 R2 18.26 S 26.2±0.3 V 20.83+0/-1.25 W 2.1/2.5	R1 20.62 R2 18.26 S 26.2±0.3 V 20.83+0/-1.25 W 2.1/2.5 Z 31.5 Max	4 02+0 2
R2 18.26 S 26.2±0.3 V 20.83+0/-1.25 W 2.1/2.5	R2 18.26 S 26.2±0.3 V 20.83+0/-1.25 W 2.1/2.5 Z 31.5 Max	4.95±0.2
S 26.2±0.3 V 20.83+0/-1.25 W 2.1/2.5	S 26.2±0.3 V 20.83+0/-1.25 W 2.1/2.5 Z 31.5 Max	20.62
V 20.83+0/-1.25 W 2.1/2.5	V 20.83+0/-1.25 W 2.1/2.5 Z 31.5 Max	18.26
W 2.1/2.5	W 2.1/2.5 Z 31.5 Max	26.2±0.3
	Z 31.5 Max	20.83+0/-1.25
Z 31.5 Max		2.1/2.5
	VV THREAD M15x1-6g	31.5 Max
VV THREAD M15x1-6g	•	M15x1-6g
VV THREAD		


ORIENTATION : N

CONTACT LAYOUT : 11-22

CONTACT TYPE : SOCKET(500 Matings)

Е





	ω		Þ		
					4
S EXA	AMPLE				3
s which er of t indation untry R	non-conformit ch does not co he Parties or b on, technical n Jurisd	mply with by a third part			2
				MOD N°	-
		CUSTOMER	DRAWING		
Steel Receptacle 8D series					
ar			PROJECT		
			ument is the prop	perty of	1
J.COM it must not be reproduced or communicated without permission					
	DRG N°			SHEET	
.52.	2SN-C		A	1/2	J
	D	I	А		

4		Contact Layout				Panel Cur SQUARE FLANGE RECEPTACLE (TYPE 0) REAR MOUNTING
	(4#22D	1		2	
3	Ctc A B C D	X Y 1.905 1.905 1.905 -1.905 -1.905 -1.905 -1.905 1.905			L	
		i	-			ØAA R1 ØT
						SOURIAU shall not be liable for due to a use of the Products the Specifications issued by either (professional recommend
N					A 07-10-2	PN: 8D01
					ISS DATE Designed By: TITLE	
-					SCALE NA SOURIA	General linear Tolerances: ± U WWW.SOURIAU
	Н	G	F	E	FORMAT A3 D	SOURIA 8D011
					V	

Т

ш

т

G

0

