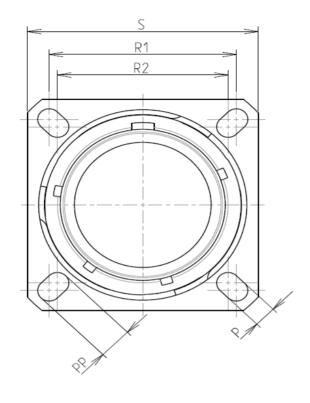

т	۵	н <b>п</b>	m	0







LAYOUT SHOWN AS

Keying Shown as example

## CHARACTERISTICS

BASIC SERIES:

SHELL SIZE : 11

PLATING : F = Nickel

Н

SHELL TYPE : Square Flange Receptacle

CONTACT TYPE : Standard Crimp Contact

ယ

 $\sim$ 

-Standard : Based on MIL-DTL-38999 Series III

-Shell Material : Aluminium : Nickel -Shell Plating -Insulator : Thermoplastic -Contacts : Copper Alloy : Silicon Elastomer -Seals & Grommet -Contact Plating : Gold over copper Alloy 0.8µm minimum -Durability : 500 Mating cycles -Delivered with Souriau contacts and Accessories : -65°C to +200°C -Temperature Range : 48 hours -Salt Spray -Mass : 11.83 g ± 10%

8D 0

G

11

F

04

Ρ

F

Е

P         3.25±0.2           PP         4.93±0.2           R1         20.62           R2         18.26           S         26.2±0.3           V         20.83+0/-1.25           W         2.1/2.5           Z         31.5 Max           /V         THREAD	Dim	Nominal
R1         20.62           R2         18.26           S         26.2±0.3           V         20.83+0/-1.25           W         2.1/2.5           Z         31.5 Max	Р	3.25±0.2
R2         18.26           S         26.2±0.3           V         20.83±0/-1.25           W         2.1/2.5           Z         31.5 Max	PP	4.93±0.2
S         26.2±0.3           V         20.83+0/-1.25           W         2.1/2.5           Z         31.5 Max	R1	20.62
V         20.83+0/-1.25           W         2.1/2.5           Z         31.5 Max	R2	18.26
W         2.1/2.5           Z         31.5 Max	S	26.2±0.3
Z 31.5 Max	V	20.83+0/-1.25
	W	2.1/2.5
/V THREAD M15x1-6g	Z	31.5 Max
	VV THREAD	M15x1-6g


ORIENTATION : E

CONTACT TYPE : PIN(500 Matings)

Е

CONTACT LAYOUT : 11-04

SOURIAU shall not be liable for due to a use of the Products the Specifications issued by either (professional recommend



	Φ		А		
	Re				4
AS EXA	MPLE				3
s whic er of tl	non-conformit h does not co he Parties or t n, technical n Jurisd	mply with by a third par			2
.1F(	04PE				
				MOD N°	
um ar	CUSTOMER DRAWING Receptacle 8D series NPRDS / PROJECT 859				
	COM This document is the property of SOURIAU it must not be reproduced or communicated without permission				
	DRG N° SHEET 04PE-C 1/2				
	B		A		J

-	Ŧ	۵	п –	m	D	0
		Contact Layout				Panel Cuto
4	-x	$ \begin{array}{c}                                     $			ħ	SQUARE FLANGE RECEPTACLE (TYPE 0) REAR MOUNTING
	Shell Arrangement Numt size no. cont size 4	X-axis (mm)         Y-axis (mm)           + 0.65 (1.65)         .065 (1.65)           + 0.65 (1.65)         - 0.65 (1.65)           - 0.65 (1.65)         - 0.65 (1.65)           - 0.65 (1.65)         - 0.65 (1.65)           - 0.65 (1.65)         - 0.65 (1.65)           - 0.65 (1.65)         - 0.65 (1.65)           - 0.65 (1.65)         - 0.65 (1.65)           - 0.65 (1.65)         - 0.65 (1.65)           - 0.65 (1.65)         - 0.65 (1.65)           - 0.65 (1.65)         - 0.65 (1.65)           - 0.65 (1.65)         - 0.65 (1.65)	]			Ø
cى						Dim ØA ØAA R1 ØT
	-					SOURIAU shall not be liable for ar due to a use of the Products w the Specifications issued by either o (professional recommenda
N						Count FR PN: 8D011
					ISS DATE	016 First Release
					Designed By: TITLE SCALE	Aluminiur General linear
					NA SOURIA	U WWW.SOURIAU.
					FORMAT A3	SOURIAU 8D011F
	Н	l G	l F	E \	D	C I

