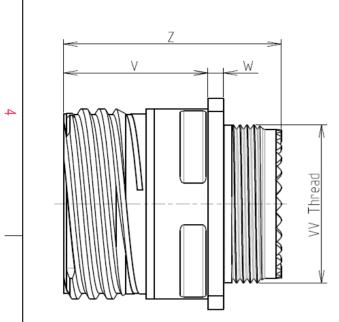
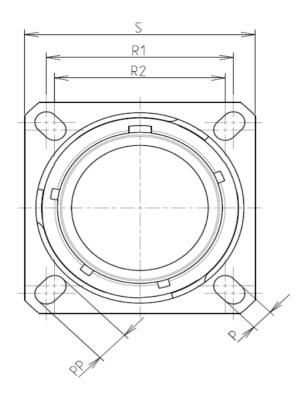
—	۵	П	m	D	0







LAYOUT SHOWN AS

Keying Shown as example

CHARACTERISTICS

BASIC SERIES:

SHELL SIZE : 09

PLATING : S = Nickel

Н

SHELL TYPE : Square Flange Receptacle

CONTACT TYPE : Standard Crimp Contact

ယ

-Standard : Based on MIL-DTL-38999 Series III

	-Shell Material	: Stainless Steel		
2	-Shell Plating	: Nickel		
	-Insulator	: Thermoplastic		
	-Contacts	: Copper Alloy		
	-Seals & Grommet	: Silicon Elastomer		
	-Contact Plating	: Gold over copper Alloy 0.8µm minimum		
	-Durability	: 500 Mating cycles		
	-Delivered with Souriau contacts and Accessories			
	-Temperature Range	65°C to +200°C		
	-Salt Spray	: 500 hours		
	-Mass	: 25.51 g ± 10%		

8D 0

G

09

S

35

S

F

В

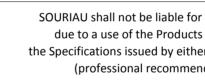
Dim	Nominal
Р	3.25±0.2
PP	5.49±0.2
R1	18.26
R2	15.09
S	23.8±0.3
V	20.83+0/-1.25
W	2.1/2.5
Z	31.5 Max
VV THREAD	M12x1-6g


ORIENTATION : B

CONTACT LAYOUT : 09-35

CONTACT TYPE : SOCKET(500 Matings)

Е





σ		Þ		_
				4
AS EXAMPLE				3
any non-conformits which does not co er of the Parties or I adation, technical n untry Jurisc R 99S35SB	mply with by a third part			2
			MOD N°	
	CUSTOMER	DRAWING		-
Steel Receptacle 8D series				
ar	NPRDS / PROJECT 859			
J.COM	This document is the property of			
U DRG N°	1		SHEET	
9S35SB-C B		A	1/2	J
U	1	Λ		

	工	G	г	m	D	0	
		Contact Layout					Panel Cutou
		5 () () 1				SQUARE FLANGE RECEPTACLE (TYPE 0) REAR MOUNTING	
4	-×_	$\begin{pmatrix} & & & & \\ & & & & \\ & & & & & \\ & & & & & & \\ & & & & & & & \\ & & & & & & & \\ & & & & & & & & \\ & & & & & & & & \\ & & & & & & & & \\ & & & & & & & & \\ & & & & & & & & \\ & & & & & & & & \\ & & & & & & & & \\ & & & & & & & & \\ & & & & & & & & \\ & & & & & & & & \\ & & & & & & & & \\ & & & & & & & & \\ & & & & & & & & \\ & & & & & & & & \\ & & & & & & & \\ & & & & & & & \\ & & & & & & & \\ & & & & & & & \\ & & & & & & & \\ & & & & & & & \\ & & & & & & & \\ & & & & & & & \\ & & & & & & & \\ & & & & & & & \\ & & & & & & & \\ & & & & & & & \\ & & & & & & & \\ & & & & & & & \\ & & & & & & & \\ & & & & & & & \\ & & & & & & & $				R1	
					A		
	Cont posit ID	ion X-axis Y-axis) (mm) (mm)			윤 -		-
		+.078 (1.98)045 (1.14) +.000 (0.00)090 (2.29) 078 (1.98)045 (1.14)			¥		
	6 (Applicabl	+ 000 (0.00) + 000 (0.00) le to MIL-DTL-38999 and SAE-AS29600)	_		l	ØA	
	Shell Arrangement Numb size no. conta 9 -35 6	acts contacts rating location	_			Dim	
ω						ØA ØA	Ą
						R1 ØT	
	_					SOURIAU shall not be l	liable for an
						due to a use of the the Specifications issued	Products wh
						(professional re	
N							Countr FR
						PN: 8	8D0099
					A 03-10-202	L6 First Release	
					ISS DATE Designed By:	Latest modification - by Date:	
					TITLE	Stai	inless Ste
					SCALE		neral linear olerances:
					NA		±
					SOURIAL		
					FORMAT A3		URIAU
	Н	G	F	E	D	C	

