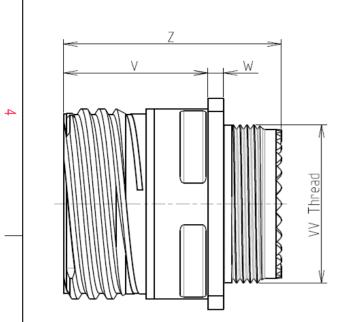
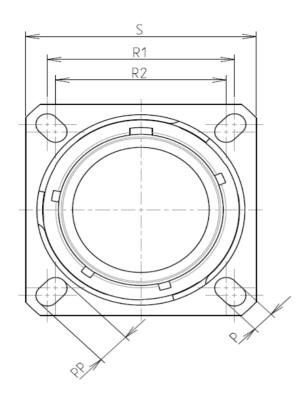
Ŧ	G	П	m	D	O







LAYOUT SHOWN AS

Keying Shown as example

CHARACTERISTICS

BASIC SERIES:

SHELL SIZE : 09

PLATING : S = Nickel

Н

SHELL TYPE : Square Flange Receptacle

CONTACT TYPE : Standard Crimp Contact

ယ

-Standard : Based on MIL-DTL-38999 Series III

-		
	-Shell Material	: Stainless Steel
	-Shell Plating	: Nickel
	-Insulator	: Thermoplastic
	-Contacts	: Copper Alloy
	-Seals & Grommet	: Silicon Elastomer
N	-Contact Plating	: Gold over copper Alloy 0.8µm minimum
	-Durability	: 500 Mating cycles
	-Delivered with Souria	u contacts and Accessories
	-Temperature Range	65°C to +200°C
	-Salt Spray	: 500 hours
	-Mass	: 25.51 g ± 10%

8D 0

G

09

-

S

35

В

F

С

Dim	Nominal
Р	3.25±0.2
PP	5.49±0.2
R1	18.26
R2	15.09
S	23.8±0.3
V	20.83+0/-1.25
W	2.1/2.5
Z	31.5 Max
VV THREAD	M12x1-6g

ORIENTATION : C


D

CONTACT LAYOUT : 09-35

CONTACT TYPE : SOCKET(500 Matings)

Е

SOURIAU shall not be liable for due to a use of the Products the Specifications issued by either (professional recomment



σ		Þ			
				4	
IS EXAMPLE				3	
any non-conformits which does not co er of the Parties or I adation, technical n untry Jurisc R 99S35BC	mply with by a third part			2	
			MOD N°		
	CUSTOMER	RORAWING			
Steel Receptacle 8D series					
ar		PROJECT 59			
.COM This document is the property of SOURIAU it must not be reproduced or communicated without permission				1	
U DRG N°	1		SHEET		
S35BC-C		A	1/2	J	
5	I	/ `			

		۵	н П	m		0
		Contact Layout				Panel Cuto
4	-×	$s \bigoplus 1$ $s \bigoplus 1$ s			A	SQUARE FLANGE RECEPTACLE (TYPE 0) REAR MOUNTING
	Cont positi 1 1 2 3 3 4 5 6 (Applicab)	Lact tion Contact location X-axis (mm) Y-axis (mm) +.045 (1.14) +.078 (1.98) +.078 (1.98) 045 (1.14) +.078 (1.98) 045 (1.14) +.078 (1.98) 045 (1.14) +.078 (1.98) 045 (1.14) 078 (1.98) 045 (1.14) +.000 (0.00) +.000 (0.00) +.000 (0.00) +.000 (0.00)	7		¥ 22 –	ØT
	Shell Arrangement Number size no. conta 9 -35 6	acts contacts rating location	_			Dim
ယ						ØA ØAA R1 ØT
						SOURIAU shall not be liable for an due to a use of the Products wi the Specifications issued by either o (professional recommenda
S						PN: 8D009
					ISS DATE	-
					Designed By:	Date: Stainless Sto
_					SCALE NA	General linear Tolerances: ±
					SOURIA	U WWW.SOURIAU.C
				_	FORMAT A3	SOURIAU 8D009S
	Н	G	F	E	D	C

